Elliott School of International Affairs

THE GEORGE WASHINGTON UNIVERSITY

Graduate Student Services Elliott School of International Affairs The George Washington University

> December 2019 - August 2020 Graduate Employment Survey Report

Table of Contents	Page
Aggregate Graduate Employment Data	1
Graduate Employment Data by Degree	2
Graduate Employment Data by Program	3
Aggregate Employment Charts	4-6
Aggregate Salary Chart	7
Salary by Sector Chart	8
Program specific data	
International Affairs	9-13
Asian Studies	14
European & Eurasian Studies	15
Global Communication	16-17
International Development Studies	18-19
International Economic Policy/International Trade & Investment Policy	20-21
International Science & Technology Policy	22
Latin America & Hemispheric Studies	23
Middle East Studies	24
Security Policy Studies	25-27
Master's in International Policy & Practice	28-29
Select Employment Data, 2014-2020	30-31
Appendices	
Appendix A – International Affairs Graduate Student Employment Data by Concentration	32-33
Appendix B – International Student Employment Information	34

Aggregate Employment Data

Total Graduates	366	
Responses to Survey	361	99%
Employed	308	85.3%
Further Education/Research	16	4.4%
Currently Looking	36	10.0%
Not Currently Looking	1	0.3%

Sector Breakdown		
Non-Profit Sector	80	100%
Conflict Resolution/Human Rights	13	16.3%
Development Assistance/Public Health	12	15.0%
Foundations/Professional/Trade Assoc.	7	8.8%
Public Interest/Research/Think Tanks	25	31.3%
University/Education	18	22.5%
Other	5	6.3%

Private Sector	80	100%
Aerospace/Technology/Telecommunications	13	16.3%
Consulting/Government Contracting	47	58.8%
Energy/Environment	0	0.0%
Financial Services/Trade	7	8.8%
Health Care	0	0.0%
Law	4	5.0%
Media/Public Relations	3	3.8%
Other (Incl. self- and temporary emp.)	6	7.5%

Public Sector	127	100%
Development Assistance/Advocacy Group	8	6.3%
Foreign Government	6	4.7%
Multilateral Organizations	7	5.5%
State/Local Government	1	0.8%
U.S. Government	90	70.9%
U.S. Military	15	11.8%
Other	0	0.0%

Employment by Sector			
	Sector	#	% of Employed (n=308)
	Non-Profit	80	26.0%
	Private	80	26.0%
	Public	127	41.2%
	Unspecified	21	6.8%

Completed an internship during program				
Respondents	202	100%		
Yes	128	63.4%		
No	74	36.6%		
Average number of internships 1.94				

New or Previous Job			
Respondents	114	100%	
New Job Since Graduation	81	71.1%	
Returning to Previous Employer	33	28.9%	

Source of New Job Since Graduation*				
Respondents	90	100%		
Elliott School GSS	3	3.3%		
Employment/Temp Agency	4	4.4%		
Fellowship (Fulbright, Boren, Bosch, etc.)	6	6.7%		
Foreign Service Officer	1	1.1%		
General Job/Corp Site	4	4.4%		
Internship/Co-op/Volunteer	30	33.3%		
Networking/Referral	13	14.4%		
PMF	2	2.2%		
Social Media	6	6.7%		
USAjobs.gov	13	14.4%		
Other	8	8.9%		

*multiple responses can be selected.

Years of Work Experience Prior to Elliott School			
Respondents	184	100%	
None	71	38.6%	
1 to 3 Years	79	42.9%	
4 to 6 Years	17	9.2%	
7 to 10 Years	14	7.6%	
11 to 15 Years	1	0.5%	
16+ Years	2	1.1%	

Graduate Employment Data by Degree

		_
Degree (n= 361)	Total	Percentage
MA	329	91.1%
MIPP	27	7.5%
MIS	0	0.0%
MA/MBA	2	0.6%
MA/MPH	0	0.0%
MA/JD	1	0.3%
Certificate Program	2	0.6%
Degree Employment Data	Total	Percentage
МА	329	
Non-Profit	76	23.1%
Private	74	22.5%
Public	109	33.1%
Unspecified	20	6.1%
Further Education	14	4.3%
Currently Looking	35	10.6%
Not Currently Looking	1	0.3%
Int'l Policy & Practice (MIPP)	27	Percentage
Non-Profit	4	14.8%
Private	3	11.1%
Public	17	63.0%
Unspecified	1	3.7%
Further Education	1	3.7%
Currently Looking	1	3.7%
MA/MBA	2	Percentage
Non-Profit	0	0.0%
Private	2	100.0%
Public	0	0.0%
Further Education	0	0.0%
Currently Looking	0	0.0%

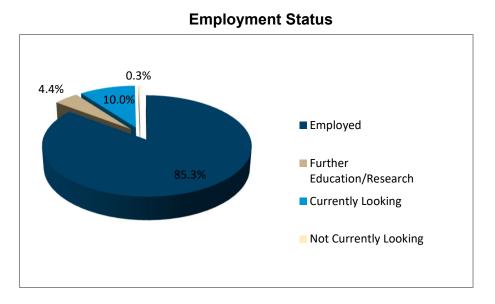
Degree Employment Data	Total	Percentage
MIS	0	
Non-Profit	0	0%
Private	0	0%
Public	0	0%
Further Education	0	0%
Currently Looking	0	0%
MA/JD Program	1	Percentage
Non-Profit	0	0%
Private	0	0%
Public	1	100%
Unspecified	0	0%
Further Education	0	0%
Currently Looking	0	0%
Not Currently Looking	0	0%
Certificate Program	2	Percentage
Non-Profit	0	0%
Private	0	0%
Public	1	50%
Further Education	1	50%
Currently Looking	0	0%

Graduate Employment Data by Program

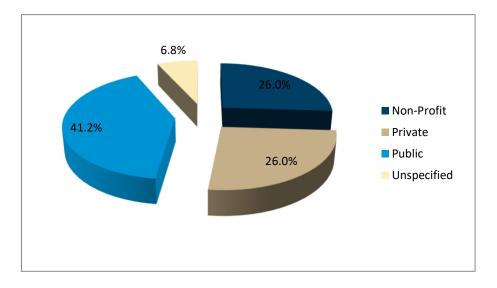
Program (n=361)	Total	Percentage
Asian Studies	6	1.7%
European & Eurasian Studies	5	1.4%
Global Communication	9	2.5%
International Affairs	123	34.1%
Int'l Development Studies	37	10.2%
Int'l Economic Policy/ITIP	22	6.1%
	Total	Percentage
Asian Studies	6	
Non-Profit	4	66.7%
Private	0	0.0%
Public	0	0.0%
Further Education	1	16.7%
Currently Looking	1	16.7%
European & Eurasian Studies	5	Percentage
Non-Profit	0	0.0%
Private	1	20.0%
Public	0	0.0%
Unspecified	1	20.0%
Further Education	2	40.0%
Currently Looking	1	20.0%
Global Communication	9	Percentage
Non-Profit	3	33.3%
Private	3	33.3%
Public	2	22.2%
Currently Looking	1	11.1%
International Affairs	123	Percentage
Non-Profit	31	25.2%
Private	22	17.9%
Public	43	35.0%
Unspecified	6	4.9%
Further Education	6	4.9%
Currently Looking	15	12.2%
Int'l Development Studies	37	Percentage
Non-Profit	16	43.2%
Private	4	10.8%
Public	8	21.6%
Unspecified	3	8.1%
Further Education	1	2.7%
Currently Looking	5	13.5%
Int'I Economic Policy/ITIP Non-Profit	22	Percentage
	3	13.6%
Private Public	7	31.8%
Public Further Education	9 1	40.9%
Further Education Currently Looking	2	4.5% 9.1%
	2	9.170

Program	Total	Percentage
Int'l Policy & Practice (MIPP)	27	7.5%
Int'l Sci & Tech Policy	14	3.9%
Latin Amer. & Hem. Studies	10	2.8%
Middle East Studies	11	3.0%
Security Policy Studies	96	26.6%
Global Gender Policy	1	0.3%
Program Employment Data		Percentage
Int'l Policy & Practice (MIPP)		Percentage
Non-Profit	4	14.8%
Private	3	11.1%
Public	17	63.0%
Unspecified	1	3.7%
Further Education	1	3.7%
Currently Looking	1	3.7%
Int'l Science & Tech Policy	14	Percentage
Non-Profit	2	14.3%
Private	7	50.0%
Public	4	28.6%
Currently Looking	0	0.0%
Further Education	1	7.1%
Latin Amer. & Hem. Studies	10	Percentage
Non-Profit	2	20.0%
Private	3	30.0%
Public	3	30.0%
Unspecified	1	10.0%
Currently Looking	1	10.0%
Middle East Studies	11	Percentage
Non-Profit	3	27.3%
Private	2	18.2%
Public	4	36.4%
Unspecified	0	0.0%
Currently Looking	1	9.1%
Not Currently Looking	1	9.1%
Security Policy Studies	96	Percentage
Non-Profit	12	12.5%
Private	28	29.2%
Public	36	37.5%
Unspecified	9	9.4%
Further Education	3	3.1%
Currently Looking	8	8.3%
Global Gender Policy	1	Percentage
Non-Profit	0	0.0%
Private	0	0.0%
Public	1	100.0%
Further Education	0	0.0%

Employment Charts

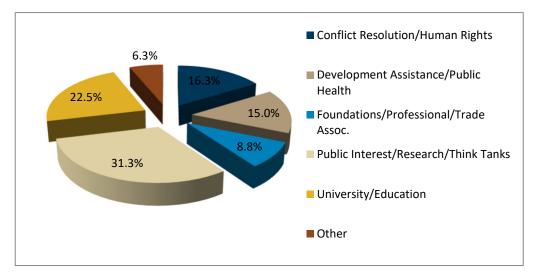


Employment by Sector

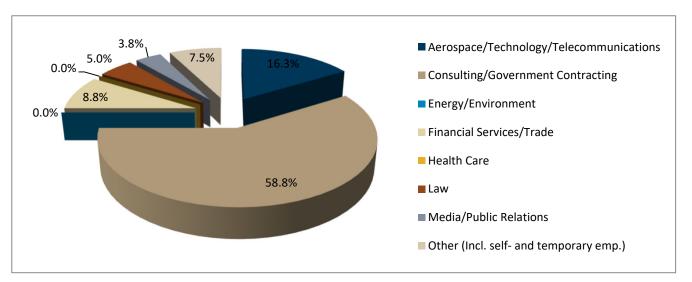


Employment Charts, cont'd

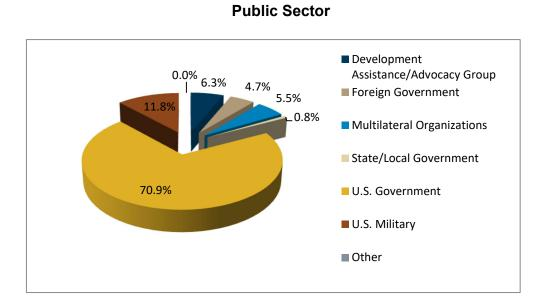
Non-Profit Sector



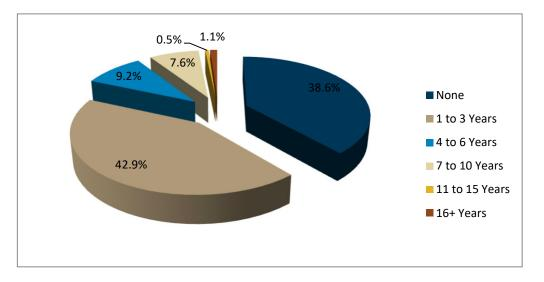
Private Sector



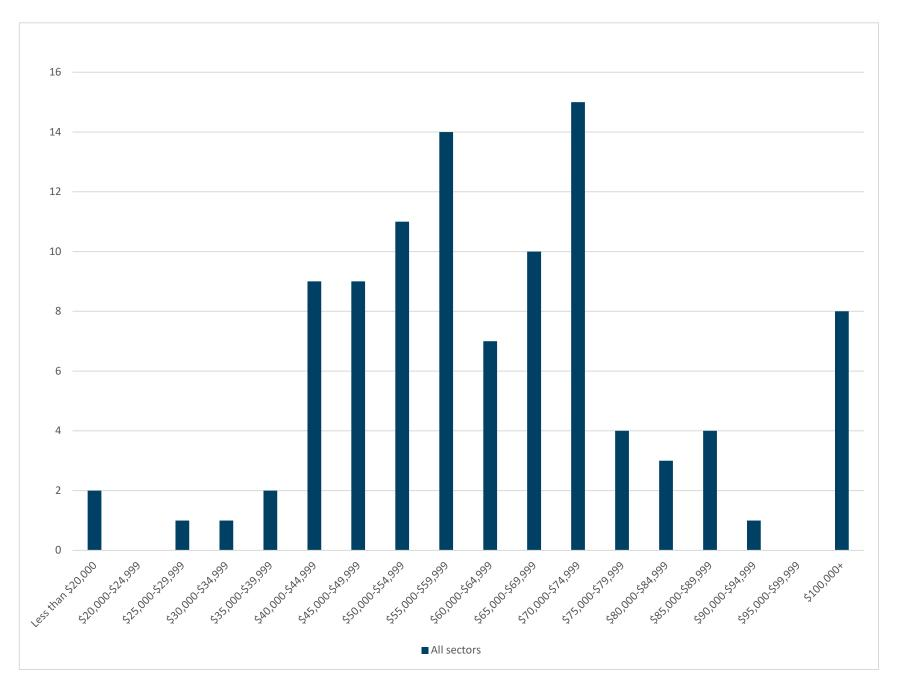
Employment Charts, cont'd



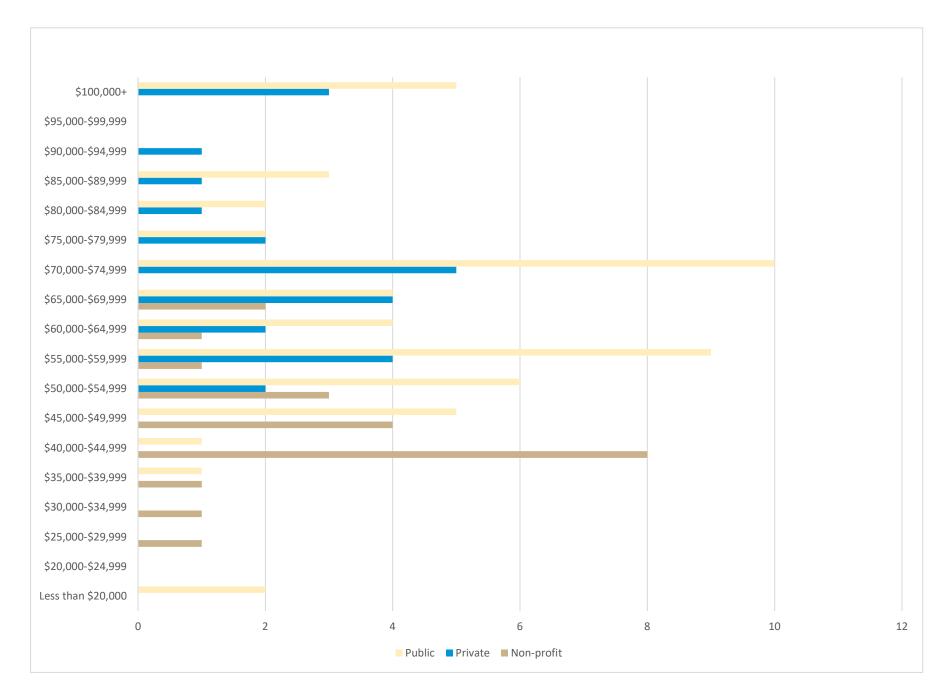
Work Experience Prior to the Elliott School



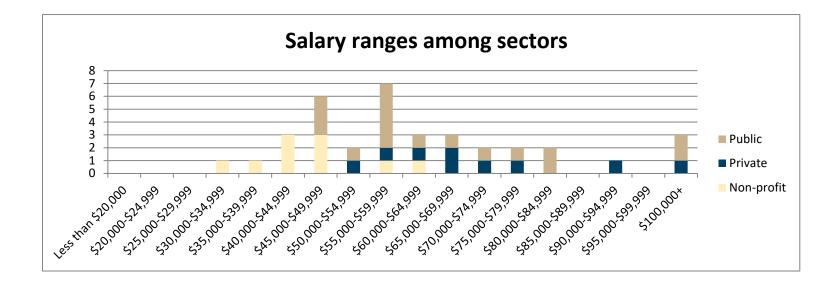
Aggregate Salary Chart

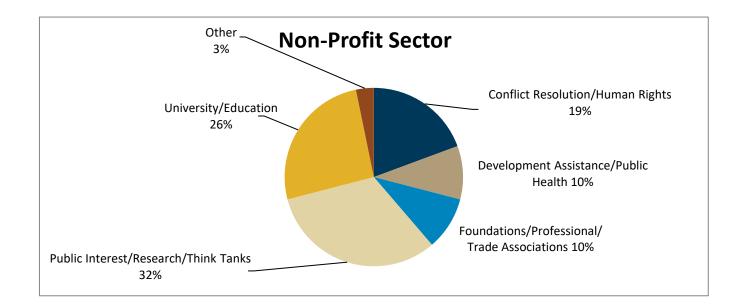


Salary Divided By Sector

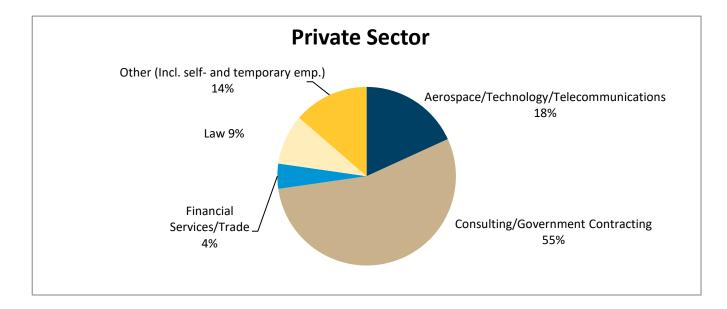


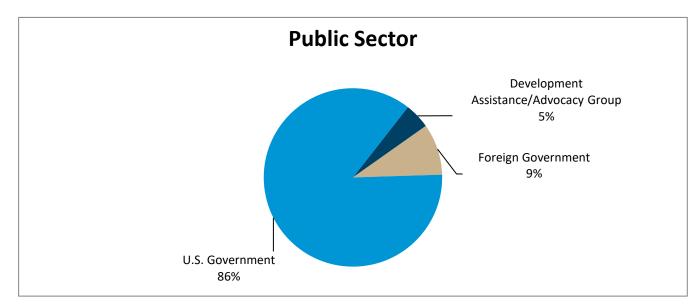
International Affairs





International Affairs, cont'd





Positions and Employers of International Affairs Graduates By Concentration

<u>Africa</u>

Analyst, Africa Affairs; Congressional Research Service

<u>Asia</u>

Research Assistant, Global Taiwan Institute

Conflict & Conflict Resolution

Government Affairs and Policy Coordinator, American Association of Colleges of Nursing (AACN)
Head Coach, Leverage Edu
Media Operations Analyst, Kforce
Program Associate, Syria Justice & Accountability Centre
Research Analyst, U.S. Institute of Peace (USIP)

Europe & Eurasia (Including Russia)

Consultant, SC&A Inc. Foreign Service Officer, U.S. Department of State Sanctions Compliance Officer, U.S. Department of Treasury Tech Support Coordinator, The George Washington University

Global Energy & Environmental Policy

Associate Program Officer, Sawakawa Peace Foundation USA

Global Gender Policy

Associate, Center for Public Impact Evaluation and Advocacy Intern, Women's Learning Partnership Intern, Embassy of India Staff Assistant, Bureau of Political-Military Affairs Front Office; U.S. Department of State

International Affairs & Development

Academic Advisor, Kuwait Embassy to the USA African Finance and Data Consultant, Development Reimagined Consultant, C4ADS Democracy Specialist, Bureau of Europe and Eurasia; U.S. Agency fo International Development Graduate Research Fellow, The Security and Defense Business Council Grant Writer. Elevate Human Resources Management Trainee, 9 air.com Legislative Assistant, American Psychological Association Operations Coordinator for the Executive Office, Chemonics International Policy Analyst, U.Group Program Analyst, U.S. Environmental Protection Agency Program Coordinator, The George Washington University Program Officer, Iron Vine Security Program Support Specialist, TJ FACT

Positions and Employers of International Affairs Graduates By Concentration, cont'd

International Affairs & Development, cont'd

Proposal Writer, IDS International Research Assistant, U.S. Securities and Exchange Senior Account Manager, IPSOS Technology Research Associate, Washington Institute for Business, Government & Society

International Economic Affairs

Administrative Staff Member, Graduate Admissions Office; ShanghaiTech University
International Economist, Foreign Agricultural Service; U.S. Department of Agriculture
International Economist, International Trade Administration; U.S. Department of Commerce
International Trade Analyst, International Trade Administration; U.S. Department of Commerce
International Trade Analyst, NetImpact Strategies
International Trade Analyst, U.S. International Trade Commission
International Trade Specialist, Foreign Agricultural Service; U.S. Department of Agriculture
Legislative Aide, U.S. House of Representatives

International Law & Organizations

Data Quality Associate, Polaris
Executive Associate, Academic Affairs and Student Services, The George Washington University
Paralegal Specialist, U.S. Department of Justice
Program Assistant, U.S. Agency for International Development
Program Associate, Humanitarian Policy and Practice; InterAction
Program Coordinator, Vietnamese American Community Center of the East Bay (VACCEB)
Research Associate, Exiger

International Security Studies

Advisor, Office of Undergraduate Academic Advising; The George Washington University
Analyst , U.S. Department of State
Associate, Public and International Affairs; The Church of Jesus Christ of Latter-day Saints
Development Coordinator, Rio Grande International Study Center
Distance Learning Coordinator, International Center for Language Studies
Export Compliance Specialist, Office of Export Analysis, Bureau of Industry and Security; U.S. Department of Commerce
Foreign Affairs Specialist, National Nuclear Security Administration (NNSA)

Positions and Employers of International Affairs Graduates By Concentration, cont'd

International Security Studies, cont'd

Foreign Service Officer, U.S. Department of State Junior Acquisition Analyst, CACI international Inc. Korea Chair Intern, Center for Strategic and International Studies (CSIS) Legislative Assistant, U.S. House of Representatives Management and Program Analyst, U.S. Department of Homeland Security Policy Advisor, UK Cabinet Office Policy Analyst, U.S. Department of Defense Principal Consultant - National Security Group, Oracle Program Assistant, Global Taiwan Institute Program Assistant, Wilson Center Program Associate, Post Conflict Stabilization/Democratic Resilience; The International Republican Institute Program Officer, U.S. Department of State Program Specialist, U.S. Department of State Regulatory Support Specialist, Financial Crimes Enforcement Network; U.S. Department of the Treasury Research Analyst - Sub-Saharan Africa, Power Africa; Oracle Senior Analyst, Dentons Team Lead, U.S. Department of Defense

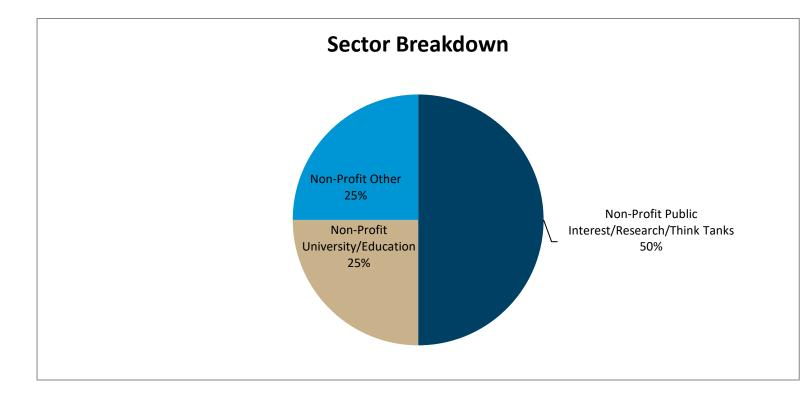
Middle East

Intelligence Research Specialist, U.S. Department of Homeland Security

U.S. Foreign Policy

Advisory Analyst, Deloitte Attorney, Law Offices of Stein and Rosenberg Communications and Marketing Associate, World Affairs Councils of America Contractor, Illiberal Studies Program, Institute for European, Russian and European Studies (IERES); The George Washington University Foreign Service Officer, Government of Vietnam Graduate Admissions Counselor, The George Washington University Integrated Regional Team Coordinator, Defense Security Cooperation Agency Intelligence Specialist (Staff Management), U.S. Army International Relations Analyst, U.S. Department of Labor Management Analyst, U.S. Department of State Program Analyst, U.S. Department of State Program Associate, Counterpart International Program Coordinator, U.S. Department of State Project Assistant, Future Europe Initiative; Atlantic Council Senior Analyst, Deloitte

Asian Studies

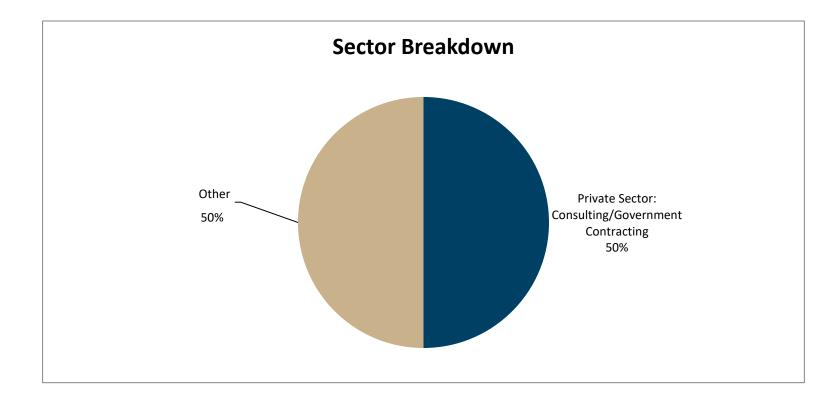


Positions and Employers of Asian Studies Graduates

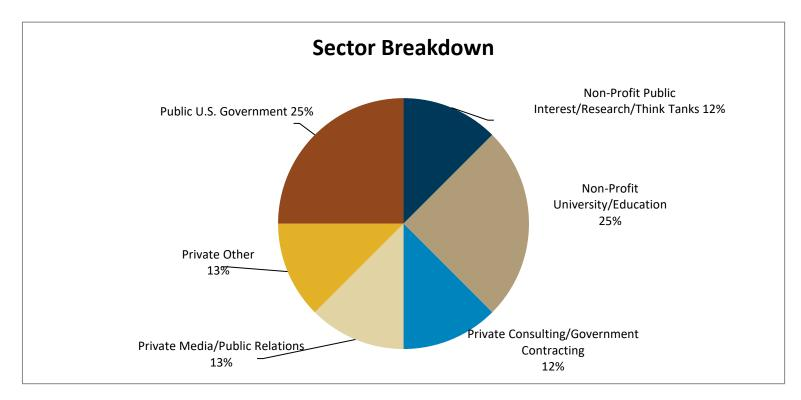
Nonresident Senior Fellow, East Asia Program; Stimson Center Research Assistant, Taiwan Economic Research Institute Research Assistant, The George Washington University

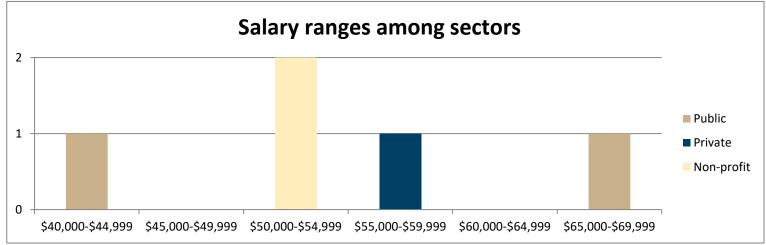
1

European & Eurasian Studies



Global Communication

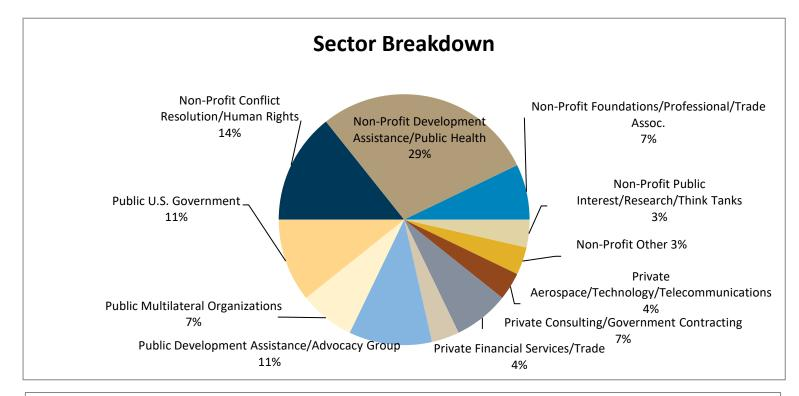


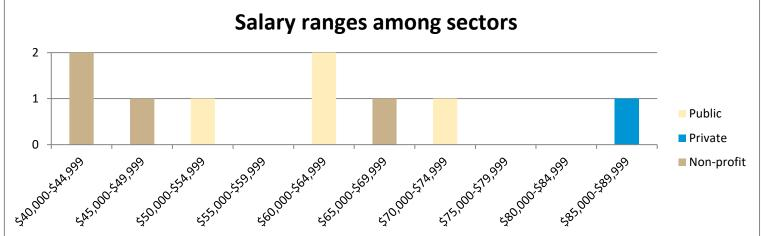


Positions and Employers of Global Communication Graduates

Business Communications Analyst, General Dynamics Information Technology Foreign Service Officer, U.S. Department of State Marketing Manager, Ethisphere Institute Press Assistant, U.S. Senate Regional Program Officer, Western Hemisphere; Institute of International Education Research Assistant, Public Affairs and Communications; United States Institute of Peace Writer/Editor, Division of External Relations; The George Washington University

International Development Studies

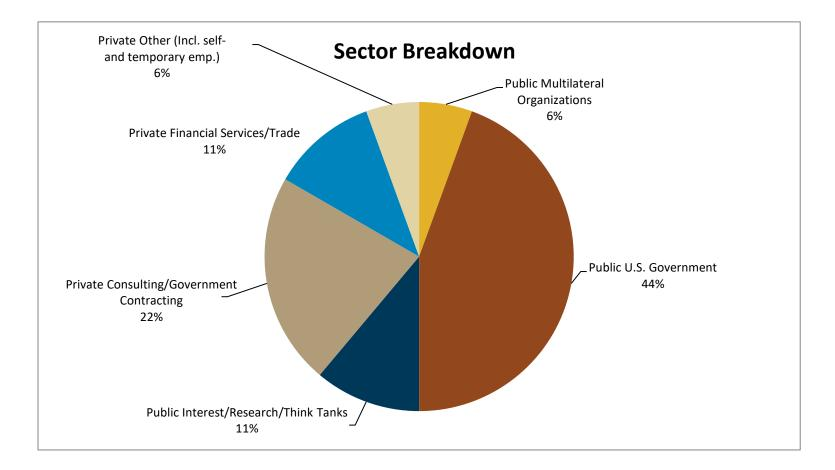




Positions and Employers of International Development Studies Graduates

Business Analyst and Quality Assurance Lead,	Program Analyst, U.S. Agency for International Development
U.S. Department of the Treasury	Program Assistant, MacFadden/PAE
Community Engagement Manager, St. Nicholas Orthodox Cathedral	Program Assistant, U.S. Agency for International Development
Consultant, World Bank Group	Program Associate, International Republican Institute
Digital Asset Management Specialist, Peace Corps	Program Associate, Medical Care Development Inc.
Ethics and Compliance Officer, Chemonics International	Program Coordinator, Economic Empowerment & Entrepreneurship;
Facilities Coordinator, World Resources Institute	Vital Voices Global Partnership
Global Mobility Coordinator, Delta Air Lines	Program Officer, Women for Women International
Humanitarian Affairs Intern, HALO Trust	Project Lead, Global Health, CRDF Global
Humanitarian Assistance Officer, Bureau for Humanitarian Assistance,	Research and Evaluation Intern, Promundo
U.S. Agency for International Development	Senior Associate, Assessment Products; Capital One
Major Gifts Officer, Malala Fund	Together for Sustainable Landscapes and Livelihoods (TSLL) Consultant,
Monitoring and Evaluation Specialist, Center for International	Caritas Austria
Private Enterprise (CIPE)	Youth Program Specialist, Dexis Consulting
Operations Coordinator, Asian Pacific American Labor Alliance	

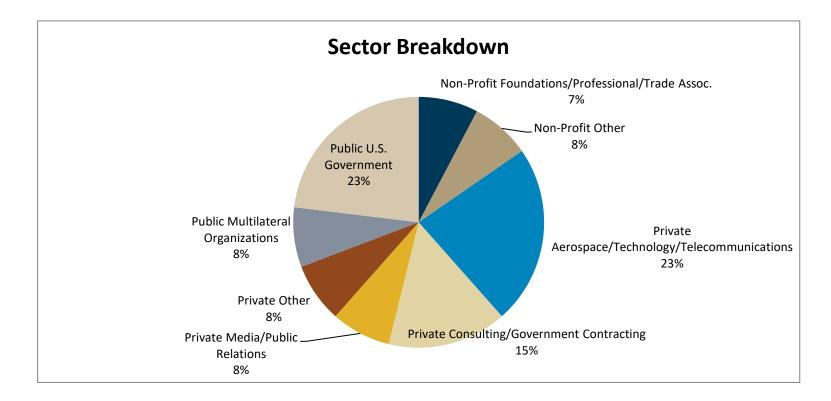
International Economic Policy/International Trade & Investment Policy



Positions and Employers of International Economic Policy/International Trade and Investment Policy Graduates

Associate, RosettiStarr, LLC	International Trade Analyst, Netpact Strategies Inc.
Economist, Bureau of Labor Statistics; U.S. Department of Labor	International Trade Compliance Analyst, International Trade Administration,
Finance, Competitiveness, and Innovation Consultant;	Enforcement and Compliance; U.S. Department of Commerce
World Bank Group	Investment Officer, ASER Capital
Financial Analyst , G-SIDA General Services	Policy Analyst, International Trade Administration;
Graduate Research Assistant, Global Financial Literacy	U.S. Department of Commerce
Excellence Center (GFLEC)	Program Associate, The Brookings Institution
Intern, Africa Program; Center for International Policy	Project Delivery Manager, Economic Growth Practice; Palladium International
Intern, Human Rights Defense Group International	Research Assistant, Quantum Financial Advisors Inc.
International Economist, U.S. Environmental Protection Agency	Senior Financial Institution and Policy Analyst, Federal Reserve Board
International Economist, U.S. International Trade Commission	Trade Subcommittee Intern, U.S. Senate Committee on Finance

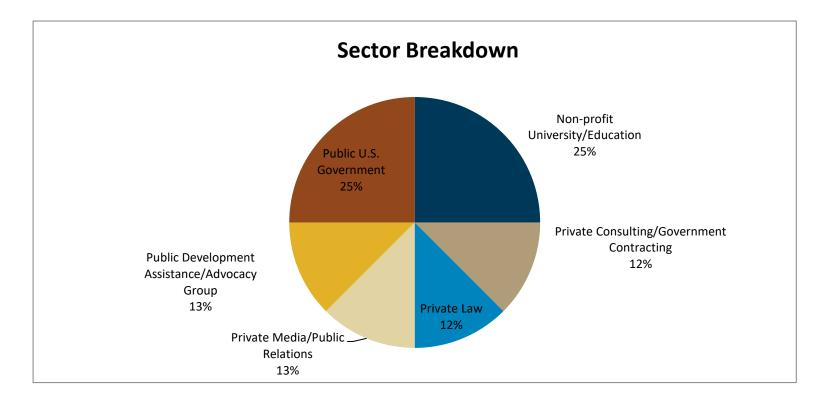
International Science & Technology Policy



Positions and Employers of International Science & Technology Policy Graduates

Associate, EY	Program Analyst, Science Application International Corporation (SAIC)
AST, Program Management Engineer; National Aeronautics	Regulatory Policy Associate, National Defense Industry Association (NDIA)
and Space Administration (NASA)	Scientific Officer, African Regional Centre for Space Science and Technology
FAA NextGen Program Analyst, A3 Technology Inc	Education in English (ARCSSTE-E)
Freelance Journalist, SupChina	Senior Consultant, Booz Allen Hamilton
Human Resources Specialist, Target	Space Policy Research Analyst, Astroscale
International Trade Compliance Analyst, Northrop Grumman	Team Manager Enroute Policy and , Federal Aviation Administration

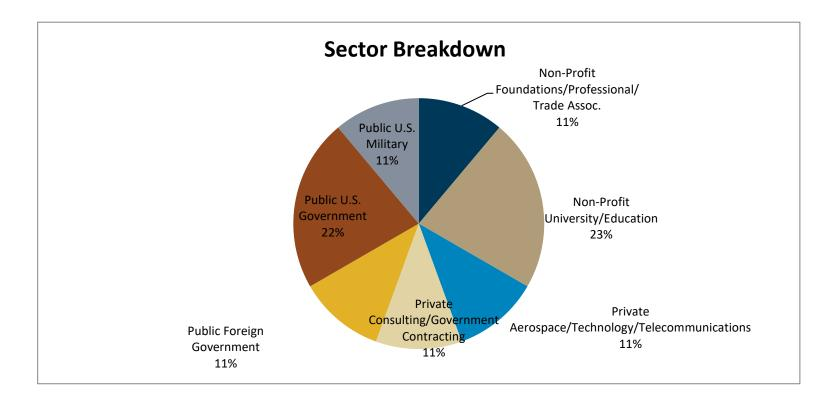
Latin American & Hemispheric Studies



Positions and Employers of Latin American & Hemispheric Studies Graduates

Analyst, Global and Multilingual Research; W20 Group Contract Analyst, Dynamis Inc. Foreign Area Officer, U.S. Department of State International Affairs Specialist, U.S. Department of Justice Legal Assistant, Capital Area Immigrants' Rights Coalition (CAIR Co.) Management Analyst, Defense Health Agency Operations Coordinator, School of Business; The George Washington University Program Associate, World Learning

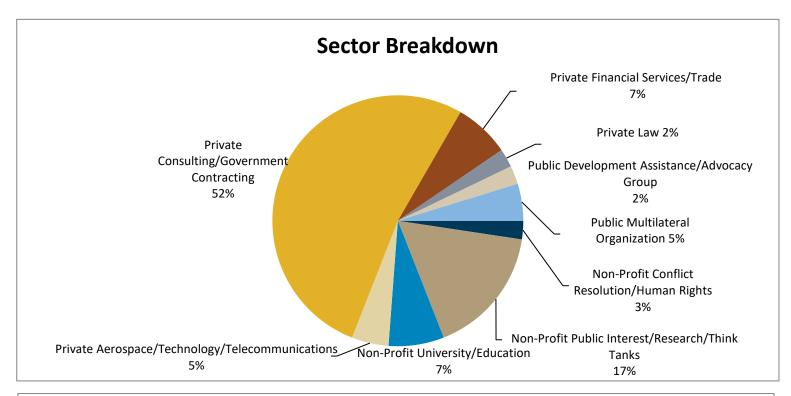
Middle East Studies

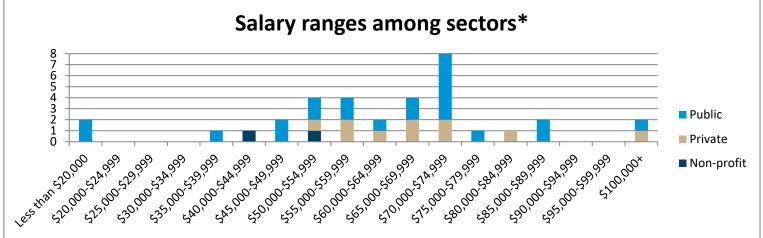


Positions and Employers of Middle East Studies Graduates

Coordinator for Research Programs and Student Engagement, Middle East Initiative; Harvard University Communications Officer, Office of the Ambassador; Embassy of the State of Libya in Washington, DC Foreign Service Officer, U.S. Department of State Intelligence Analyst, CACI International Investigative Specialist, U.S. Department of Justice Middle and High School Teacher, American Baccalaureate School of Kuwait Officer, U.S. Department of the Army Program Assistant, Middle East Studies Association Senior Analyst, Incadence Strategic Solutions - An Xator Company

Security Policy Studies





Positions and Employers of Security Policy Studies Graduates

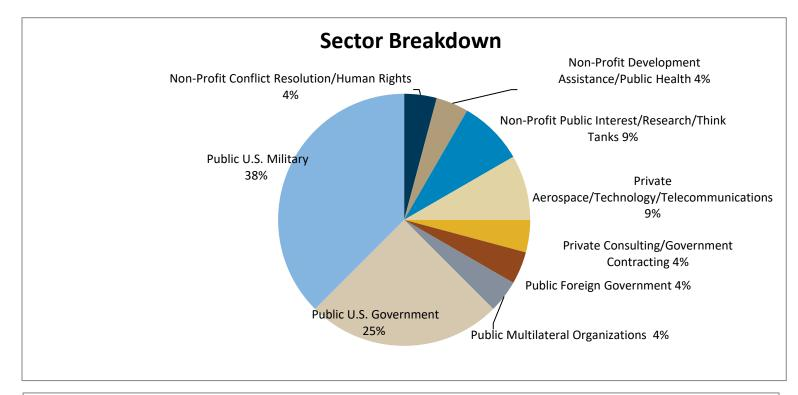
Admissions Counselor, Waldorf University Analyst, U.S. Department of Justice Analyst, U.S. Department of Homeland Security Assistant Research Analyst, D3: Designs, Data, Decisions Associate, Cybersecurity and Privacy; PriceWaterhouseCoopers Associate, Grant Thornton LLP Associate, NTELX Captain, U.S. Army Commercial Credit Analyst, TD Bank Communications Specialist, Center for a New American Security (CNAS) Consultant, Booz Allen Hamilton Consultant, Partner Forces, LLC Counterintelligence Analyst II, D4C Global Cybersecurity Consultant, CGI Cybersecurity Consultant, CFC Data Researcher, Center for Strategic and International Studies (CSIS) Foreign Service Officer, U.S. Department of State Fraud Watch Analyst, Noblis Gender Equality and Social Inclusion Practice Specialist, Chemonics International Imagery Analyst/Consultant, ECS Federal Intelligence Analyst, General Dynamics Information Technology (GDIT) Intelligence Operations Specialist, U.S. Department of Homeland Security Intern, Joint Analysis and Lessons Learned Centre, NATO Iran Analyst, Sayari Labs

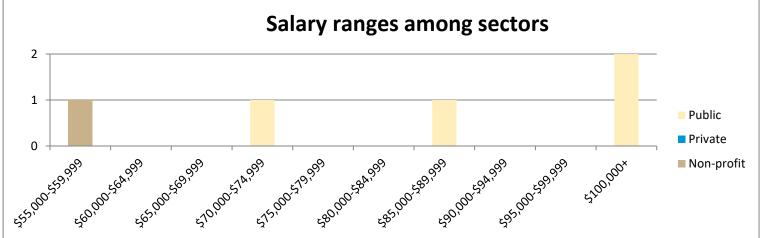
John S. McCain Strategic Defense Fellow, U.S. Department of Defense Junior Analyst, Partner Forces, LLC. Lieutenant, U.S. Army Logistics Officer, U.S. Department of Defense Management and Program Analyst/Policy Manager, Federal Bureau of Investigation; U.S. Department of Justice Military Strategy Analyst, Booz Allen Hamilton News Desk Analyst, MENA; SOS International LLC Operations Assistant, Friends of the Earth Operations Support Officer, U.S. Department of Defense Paralegal, Erickson Immigration Group Preparedness Associate, Hagerty Consulting Press Officer, German Marshall Fund Program Assistant, Field Operations and Exchange Programs, AMIDEAST Program Assistant, MENA; National Democratic Institute Program Associate, Fulbright Specialist Program; World Learning Program Manager, U.S. Department of Homeland Security Program Manager, U.S. Department of State Research Analyst, U.S. Cyberspace Solarium Commission Research Assistant, National War College Research Associate for the Defense Posture Project, Federation of American Scientists Research Consultant, VoteAmerica Researcher, CRG Researcher, Gulf Research Center Security Specialist, Criminal Division; U.S. Department of Justice

Positions and Employers of Security Policy Studies Graduates, cont'd

Senior Analyst, The Chertoff Group Senior Consultant, Booz Allen Hamilton Senior Consultant, Strategy and Operations; Guidehouse Senior Operations Consultant, Artlin Consulting Senior Research Associate, International Republican Institute Specialist, U.S. Department of the Treasury Staff Analyst, The Boeing Company Student Trainee, Special Inspector General for Afghanistan Reconstruction (SIGAR) Trainee, NATO Trial Court Law Clerk/Staff Attorney, Florida 14th Judicial Circuit Court U.S. Postal Inspector, United States Postal Inspection Service Watchlist Intelligence Analyst, CACI Information

Master's in International Policy & Practice



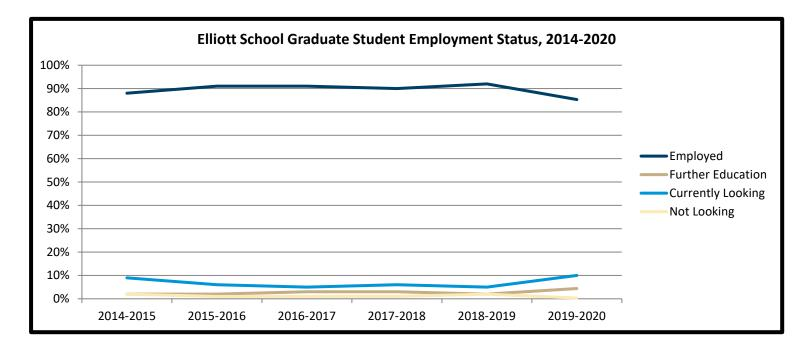


Positions and Employers of International Policy and Practice Graduates

Director of Programs, Solar Sister AS1, Asymmetric Warfare Group Broadcaster for Radio, Radio Free Asia Cloud Tech Architect Delivery Manager, Accenture Federal Services Conventional Arms Inspector, Defense Threat Reduction Agency - Europe Country Director, The Americas and Africa Division; U.S. Department of the Air Force Desk Officer, Central/West Africa, U.S. Army Director of Intelligence Operations, Groupsense Focal Point, Revolving Fund for Vaccines; World Health Organization Foreign Area Officer, U.S. Army Founder and President, International Institute for Peace Democracy & Development Hybrid Cloud Account Manager, Hewlett Packard Enterprises International Relations Specialist, U.S. Air Force Legal & Regulatory Affairs Specialist, CNA Corporation Lieutenant Commander, U.S. Navy Officer, Ministry of Foreign Affairs of Japan Program Manager II, International Food Policy Research Institute Security Cooperation Officer, Embassy of the United States Senior Analyst, Central Intelligence Agency Senior Analyst, Defense Intelligence Agency U.S. Naval Aviator, U.S. Navy

Select Employment Data, 2014-2020

	2014-	2014-2015 2015-2016		2015-2016		2016-2017	
Employment Totals	# of Responses	Percentage	# of Responses	Percentage	# of Responses	Percentage	
Employed	370	87.9%	294	90.7%	319	90.9%	
Further Education	8	1.9%	8	2.5%	9	2.6%	
Still Looking	36	8.6%	18	5.6%	19	5.4%	
Not Looking	7	1.7%	4	1.2%	4	1.1%	
	2017-2018		2018-	2019	2019-	2020	
Employment Totals	# of Responses	Percentage	# of Responses	Percentage	# of Responses	Percentage	
Employment Totals Employed	# of Responses 321	Percentage 89.7%	# of Responses 285	Percentage 91.9%	# of Responses 308	Percentage 85.3%	
	-	•				V	
Employed	321	89.7%	285	91.9%	308	85.3%	



_		Select Emp	loyment Da	ta, 2014-20	020			
	2014-2015			2015-2016			2016-2017	
# of Grads	Percentage		# of Grads	Percentage		# of Grads	Percentage	
444	100%		338	100%		360	100%	
23	5.2%		14	4.0%		7	1.9%	
421	94.8%		324	96.0%		351	98.1%	
# of Responses	Percentage		# of Responses	Percentage		# of Responses	Percentage	
370	83.3%		294	91.0%		319	90.9%	
8	1.8%		8	2.0%		9	2.6%	
37	8.3%		18	6.0%		19	5.4%	
6	1.4%		4	1.0%		4	1.1%	
# of Grads	Percentage	Avg. Salary	# of Grads	Percentage	Avg. Salary	# of Grads	Percentage	Avg. Salary
127	34.3%	\$36,000-\$46,000	81	28.0%	\$43,000-\$53,000	99	31.0%	
122	33.0%	\$54,000-\$64,000	80	27.0%	\$54,000-\$64,000	90	28.2%	
119	32.2%	\$56,000-\$66,000	116	39.0%	\$58,000-\$68,000	124	38.9%	
2	1.0%	N/A	17	6.0%	N/A	5	1.6%	
# of Grads	Percentage*		# of Grads	Percentage		# of Grads	Percentage	
							•	
160	36.0%		126	48.6%		167	52.5%	
46	10.4%		48	18.5%		49	15.4%	
19	4.3%		9	3.5%		18	5.7%	
4			2			3		
		pondents						
	2017-2018	•		2018-2019			2019-2020	
# of Grads	Percentage		# of Grads	Percentage		# of Grads	Percentage	
364	100%		313	100%		366	100%	
6	1.6%		3	0.01%		5	1.37%	
358	98.4%		310	99.0%		361	98.6%	
# of Responses	Percentage		# of Responses	Percentage		# of Responses	Percentage	
321	90.0%		285	91.9%		308	85.3%	
12	3.0%		6	1.9%		16	4.4%	
22	6.0%		14	4.5%		36	10.0%	
3	1.0%		5	1.6%		1	0.3%	
# of Grads	Percentage	Avg. Salary	# of Grads	Percentage	Avg. Salary	# of Grads	Percentage	Avg. Salary
92	29.0%	. .	68	24.2%	3	80	26.0%	5
103	32.0%		90	31.2%		80	26.0%	
122	38.0%		109	38.2%		127	41.6%	
4	1.0%		18	6.3%		21	6.8%	
# of Grads			-					
70	32.7%		70	33.2%		71	38.6%	
. 🗸			97	46.0%		79	42.9%	
107	50.0%							
107 27	50.0% 12.6%							
27	12.6%		32	15.2%		17	9.2%	
	444 23 421 # of Responses 370 8 37 6 # of Grads 127 122 119 2 # of Grads 131 160 46 19 3 4 4 # of Grads 364 6 358 # of Responses 321 12 22 3 # of Grads 92 103 122 4 # of Grads	# of Grads Percentage 444 100% 23 5.2% 421 94.8% # of Responses Percentage 370 83.3% 8 1.8% 37 8.3% 6 1.4% # of Grads Percentage 127 34.3% 122 33.0% 119 32.2% 2 1.0% # of Grads Percentage* 131 29.5% 160 36.0% 46 10.4% 19 4.3% 3 0.7% 4 0.9% *Based on 363 rest 94 0.9% *Based on 363 rest 364 100% 6 1.6% 358 98.4% 4 of Grads Percentage 321 90.0% 12 3.0% 22 6.0% 3 1.0%	2014-2015 # of Grads Percentage 444 100% 23 5.2% 421 94.8% # of Responses Percentage 370 83.3% 8 1.8% 370 83.3% 6 1.4% # of Grads Percentage Avg. Salary 127 34.3% \$36,000-\$46,000 122 33.0% \$54,000-\$66,000 122 33.0% \$56,000-\$66,000 121 .0% N/A # of Grads Percentage* N/A 131 29.5% 160 36.0% 46 10.4% 19 4.3% 3 3 0.7% 4 0.9% * * # of Grads Percentage 364 10.0% 6 1.6% 358 98.4% # of Grads Percentage	2014-2015 # of Grads Percentage # of Grads 444 100% 338 23 5.2% 14 421 94.8% 324 # of Responses Percentage # of Responses 370 83.3% 294 8 1.8% 8 370 83.3% 18 6 1.4% 4 # of Grads Percentage Avg. Salary # of Grads 127 34.3% \$36,000-\$46,000 80 122 33.0% \$54,000-\$66,000 81 122 33.0% \$55,000-\$66,000 116 2 1.0% N/A 17 # of Grads Percentage* # of Grads 131 29.5% 67 160 36.0% 126 46 10.4% 48 19 4.3% 9 3 0.7% 7 4 0.9% 2 *Based on 363 respondents	2014-2015 2015-2016 # of Grads Percentage # of Grads Percentage 444 100% 338 100% 23 5.2% 14 4.0% 421 94.8% 324 96.0% # of Responses Percentage # of Responses Percentage 370 83.3% 294 91.0% 8 1.8% 8 2.0% 377 8.3% 18 6.0% 6 1.4% 4 1.0% # of Grads Percentage Avg. Salary # of Grads Percentage 127 34.3% \$36,000-\$46,000 81 28.0% 122 33.0% \$54,000-\$66,000 81 28.0% 1219 32.2% \$56,000-\$66,000 80 27.0% 131 29.5% 67 25.9% 67 25.9% 160 36.0% 126 48.6% 46 10.4% 48 18.5% 3 0.0% 2	# of Grads Percentage # of Grads Percentage 444 100% 338 100% 23 5.2% 14 4.0% 421 94.8% 324 96.0% # of Responses Percentage # of Responses Percentage 370 83.3% 294 91.0% 8 1.8% 8 2.0% 370 83.3% 18 6.0% 6 1.4% 4 1.0% # of Grads Percentage Avg. Salary # of Grads Percentage 127 34.3% \$\$56,000-\$\$64,000 80 27.0% \$\$54,000-\$\$64,000 122 33.0% \$\$56,000-\$\$66,000 116 39.0% \$\$54,000-\$\$64,000 119 32.2% \$\$56,000-\$\$66,000 116 39.0% \$\$43,000-\$\$54,000 131 2.9.5% 67 2.0% \$\$43,000-\$\$64,000 14 0.4% 126 48.6% \$\$46 1060 36.0% 126	2014-2015 2015-2016 # of Grads Percentage # of Grads Percentage # of Grads # of Grads 444 100% 338 100% 360 7 23 5.2% 14 40% 7 351 # of Responses Percentage # of Responses Percentage # of Responses 370 83.3% 294 91.0% 319 8 1.8% 8 2.0% 9 6 1.4% 44 1.0% 4 # of Grads Percentage Avg. Salary # of Grads 9 127 34.3% \$36,000-\$46,000 80 27.0% \$54,000-\$66,000 90 122 33.0% \$56,000-\$66,000 116 39.0% N/A 15 2 1.0% N/A 17 6.0% N/A 16 131 29.5% 67 25.5% 74 16 46 10.4% 48 18.5% 49 3 <td>2014-2015 2015-2016 2015-2016 2016-2017 # of Grads Percentage # of Grads Percentage # of Grads Percentage 23 5.2% 14 4.0% 7 1.9% 421 94.8% 324 90.0% 351 98.1% 370 83.3% 224 91.0% 319 90.9% 8 1.8% 8 2.0% 9 2.6% 6 1.4% 4 1.0% 41 1.9% 8 1.8% 8 2.0% 9 2.6% 6 1.4% 4 1.0% 4 1.1% # of Grads Percentage Avg. Salary # of Grads Percentage 127 34.3% 554,000-586,000 81 22.0% \$54,000-564,000 80 27.0% \$54,000-564,000 9 2.10% 17 6.0% N/A 5 1.6% 1.6% # of Grads Percentage # of Grads Percentage N/A</td>	2014-2015 2015-2016 2015-2016 2016-2017 # of Grads Percentage # of Grads Percentage # of Grads Percentage 23 5.2% 14 4.0% 7 1.9% 421 94.8% 324 90.0% 351 98.1% 370 83.3% 224 91.0% 319 90.9% 8 1.8% 8 2.0% 9 2.6% 6 1.4% 4 1.0% 41 1.9% 8 1.8% 8 2.0% 9 2.6% 6 1.4% 4 1.0% 4 1.1% # of Grads Percentage Avg. Salary # of Grads Percentage 127 34.3% 554,000-586,000 81 22.0% \$54,000-564,000 80 27.0% \$54,000-564,000 9 2.10% 17 6.0% N/A 5 1.6% 1.6% # of Grads Percentage # of Grads Percentage N/A

Appendix A

International Affairs Graduate Student Employment by Concentration

Concentration (n=123)	Total	Percentage
Africa	1	0.8%
Asia	2	1.6%
Conflict & Conflict Resolution	9	7.3%
Europe and Eurasia (including Russia)	6	4.9%
Global Energy & Environmental Policy	3	2.4%
Global Gender Policy	4	3.3%
Global Health	1	0.8%
International Affairs & Development	27	22.0%

Concentration Employment Data	Total	
Africa	1	Percentage
Non-Profit	0	0.0%
Private	0	0.0%
Public	1	100.0%
Further Education	0	0.0%
Asia	2	Percentage
Non-Profit	1	50.0%
Private	0	0.0%
Public	0	0.0%
Currently Looking	0	0.0%
Further Education	1	50.0%
Conflict & Conflict Resolution	9	Percentage
Non-Profit	4	44.4%
Private	1	11.1%
Public	0	0.0%
Unspecified	0	0.0%
Currently Looking	4	44.4%

Program	Total	Percentage
International Economic Affairs	9	7.3%
International Law & Organizations	9	7.3%
International Security Studies	30	24.4%
Middle East	2	1.6%
Nuclear Policy	0	0.0%
Technology & International Affairs	1	0.8%
U.S. Foreign Policy	19	15.4%

Concentration Employment Data	Total	
Europe and Eurasia (including Russia)	6	Percentage
Non-Profit	1	16.7%
Private	1	16.7%
Public	2	33.3%
Currently Looking	1	16.7%
Further Education	1	16.7%
Global Energy & Environmental Policy	3	Percentage
Non-Profit	1	33.3%
Private	0	0.0%
Public	0	0.0%
Currently Looking	2	66.7%
Global Gender Policy	4	Percentage
Non-Profit	2	50.0%
Private	0	0.0%
Public	2	50.0%
Currently Looking	0	0.0%

Appendix A

International Affairs Graduate Student Employment by Concentration, cont'd

Concentration Employment Data	Total	
Global Health	1	Percentage
Non-Profit	0	0.0%
Private	0	0.0%
Public	0	0.0%
Further Education	1	100.0%
International Affairs & Development	27	Percentage
Non-Profit	5	18.5%
Private	10	37.0%
Public	5	18.5%
Unspecified	3	11.1%
Currently Looking	3	11.1%
Further Education	1	3.7%
International Economic Affairs	9	Percentage
Non-Profit	1	11.1%
Private	1	11.1%
Public	7	77.8%
Currently Looking	0	0.0%
International Law & Organizations	9	Percentage
Non-Profit	3	33.3%
Private	2	22.2%
Public	2	22.2%
Unspecified	1	11.1%
Further Education	1	11.1%
International Security Studies	30	Percentage
Non-Profit	7	23.3%
Private	5	16.7%
Public	14	46.7%
Unspecified	0	0.0%
Currently Looking	4	13.3%

Concentration Employment Data	Total	
Middle East	2	Percentage
Non-Profit	0	0.0%
Private	0	0.0%
Public	2	100.0%
Currently Looking	0	0.0%
Nuclear Policy	0	Percentage
Non-Profit	0	0.0%
Private	0	0.0%
Public	0	0.0%
Currently Looking	0	0.0%
Technology & International Affairs	1	Percentage
Non-Profit	0	0.0%
Private	0	0.0%
Public	0	0.0%
Unspecified	1	100.0%
U.S. Foreign Policy	19	Percentage
Non-Profit	5	26.3%
Private	3	15.8%
Public	8	42.1%
Unspecified	1	5.3%
Further Education	1	5.3%
Currently Looking	1	5.3%

Appendix B

International Student Employment Information

Total International Student Graduates	56	
Responses to Survey	53	94.6%
Employed	43	81.1%
Further Education/Research	6	11.3%
Currently Looking	4	7.5%
Not Currently Looking	0	0.0%

Sector Breakdown		
Non-Profit Sector	19	100.0%
Conflict Resolution/Human Rights	4	21.1%
Development Assistance/Public Health	1	5.3%
Foundations/Professional/Trade Assoc.	2	10.5%
Public Interest/Research/Think Tanks	8	42.1%
University/Education	3	15.8%
Other	1	5.3%

Private Sector	11	100.0%
Aerospace/Technology/Telecommunications	1	9.1%
Consulting/Government Contracting	4	36.4%
Financial Services/Trade	1	9.1%
Health Care	0	0.0%
Law	0	0.0%
Media/Public Relations	2	18.2%
Other (Incl. self- and temporary emp.)	3	27.3%

Public Sector	11	100.0%
Development Assistance/Advocacy Group	1	9.1%
Foreign Government	4	36.4%
Multilateral Organizations	5	45.5%
State/Local Government	0	0.0%
U.S. Government	1	9.1%

Employm	Employment by Sector			
Sector	#	% of Employed (n=43)		
Non-Profit	19	44.2%		
Private	11	25.6%		
Public	11	25.6%		
Unspecified	2	4.7%		

Completed an Internship During Program			
Respondents	28	100%	
Yes	24	85.7%	
No	4	14.3%	
Average # of interns	hips		1.92

Source of New Job Since Graduation			
Respondents	4	100%	
Elliott School GSS	0	0.0%	
Foreign Affairs Office	0	0.0%	
General Job/Corp Site	0	0.0%	
Internship/Co-op/Volunteer	2	50.0%	
Networking/Referral	1	25.0%	
Social Media	0	0.0%	
Other	1	25.0%	

Years of Work Experience Prior to Elliott School			
Respondents	25	100%	
None	6	24.0%	
1 to 3 Years	14	56.0%	
4 to 6 Years	3	12.0%	
7 to 10 Years	2	8.0%	
11 to 15 Years	0	0.0%	