Elliott School of International Affairs

THE GEORGE WASHINGTON UNIVERSITY

Graduate Student Services Elliott School of International Affairs The George Washington University

> December 2017 - August 2018 Graduate Employment Survey Report

Table of Contents	Page
Aggregate Graduate Employment Data	1
Graduate Employment Data by Degree	2
Graduate Employment Data by Program	3
Aggregate Employment Charts	4-6
Aggregate Salary Chart	7
Salary by Sector Chart	8
Program specific data	
International Affairs	9-13
Asian Studies	14-15
European & Eurasian Studies	16-17
Global Communication	18-19
International Development Studies	20-21
International Science & Technology Policy	22-23
International Trade & Investment Policy	24-25
Latin America & Hemispheric Studies	26-27
Middle East Studies	28-29
Security Policy Studies	30-31
Master's in International Policy & Practice	32-33
Select Employment Data, 2013-2018	34-36
Appendices	
Appendix A – International Affairs Graduate Student Employment Data by Concentration	37-38
Appendix B – International Student Employment Information	39

Aggregate Graduate Employment Data

Total Graduates	364	
Responses to Survey	358	98%
Employed	321	90%
Further Education/Research	12	3%
Currently Looking	22	6%
Not Currently Looking	3	1%

Sector Breakdown		
Non-Profit Sector	92	100%
Conflict Resolution/Human Rights	14	15%
Development Assistance/Public Health	13	14%
Foundations/Professional/Trade Assoc.	12	13%
Public Interest/Research/Think Tanks	31	34%
University/Education	14	15%
Other	8	9%

Private Sector	103	100%
Aerospace/Technology/Telecommunications	12	12%
Consulting/Government Contracting	55	53%
Financial Services/Trade	13	12%
Health Care	3	3%
Law	5	5%
Media	6	6%
Other (Incl. self- and temporary emp.)	9	9%

Public Sector	122	100%
Development Assistance/Advocacy Group	5	4%
Foreign Government	4	3%
Multilateral Organizations	15	12%
State/Local Government	7	6%
U.S. Government	65	53%
U.S. Military	23	19%
Other	3	2%

Employment by Sector			
	Sector	#	% of
	Non-Profit	92	29%
	Private	103	32%
	Public	122	38%
	Unspecified	4	1%

New or Previous Job		
Respondents	144	100%
New Job Since Graduation	122	85%
Returning to Previous Employer	22	15%

Source of New Job Since Graduation		
Respondents	122	100%
Internship/Co-op/Volunteer	29	24%
GSCD/GSS Program	18	15%
Networking/Referral	20	16%
Foreign Service Officer	1	1%
USAjobs.gov	20	16%
Social Media	2	2%
General Job/Corp Site	19	16%
PMF	3	2%
Other	10	8%

Years of Work Experience Prior to Elliott School		
Respondents	214	100%
None	70	33%
1 to 3 Years	107	50%
4 to 6 Years	27	12%
7 to 10 Years	8	4%
11 to 15 Years	2	1%

Graduate Student Employment by Degree

Degree (n=358)	Total	Percentage
MA	327	91%
MIPP	20	6%
MIS	2	1%
MA/MBA	0	0%
MA/MPH	1	0%
MA/JD	4	1%
Certificate Program	4	1%
Degree Employment Data	Total	Percentage
МА	327	
Non-Profit	88	27%
Private	96	29%
Public	106	32%
Other	4	1%
Further Education	9	3%
Currently Looking	21	6%
Not Currently Looking	3	1%
Int'l Policy & Practice (MIPP)	20	Percentage
Non-Profit	3	15%
Private	4	20%
Public	11	55%
Further Education	1	5%
Currently Looking	1	5%
MA/MPH	1	Percentage
Non-Profit	0	0%
Private	0	0%
Public	0	0%
Further Education	1	100%
Currently Looking	0	0%

Degree Employment Data	Total	Percentage
MIS	2	
Non-Profit	0	0%
Private	1	50%
Public	1	50%
Further Education	0	0%
Currently Looking	0	0%
MA/JD Program	4	Percentage
Non-Profit	0	0%
Private	1	25%
Public	2	50%
Other	0	0%
Further Education	1	25%
Currently Looking	0	0%
Not Currently Looking	0	0%
Certificate Program	4	Percentage
Non-Profit	1	25%
Private	1	25%
Public	2	50%
Further Education	0	0%
Currently Looking	0	0%

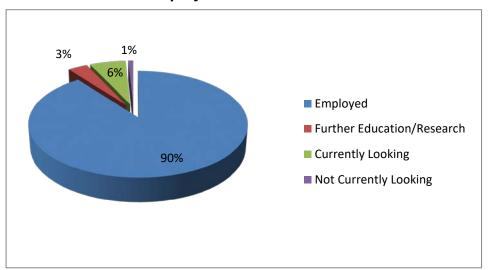
Graduate Student Employment by Program

	Tatal	Develope
Program (n=358)		Percentage
Asian Studies	13	4%
European & Eurasian Studies	13	4%
International Affairs	130	36%
Int'l Development Studies	30	8%
Int'l Policy & Practice (MIPP)	20	6%
Global Communication	18	5%
	Total	Percentage
		Fercentage
Asian Studies	13	0.001
Non-Profit	5	38%
Private	2	15%
Public	3	23%
Further Education	2	15%
Currently Looking	1	8%
Not Currently Looking	0	0%
European & Eurasian Studies	13	Percentage
Non-Profit	1	8%
Private	5	38%
Public	5	38%
	1	8%
Currently Looking	-	- / -
Not Currently Looking	1	8%
Int'l Development	30	Percentage
Non-Profit	15	50%
Private	3	10%
Public	8	27%
Other	0	0%
Further Education	1	3%
Currently Looking	3	10%
Not Currently Looking	0	0%
Int'l Science & Technology Policy	9	Percentage
Non-Profit	1	11%
Private	5	56%
	-	
Public	2	22%
Currently Looking	1	11%
Further Education	0	0%
Security Policy Studies	84	Percentage
Non-Profit	12	14%
Private	26	31%
Public	40	48%
Other	1	1%
Further Education	3	4%
Currently Looking	2	2%
Latin Amer. & Hem. Studies	8	Percentage
Non-Profit	4	50%
Private	2	25%
Public Further Education	1	13%
	1	13%

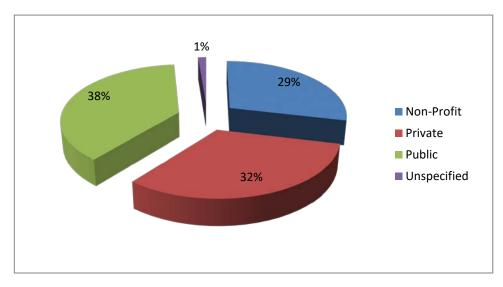
Program	Total	Percentage
Int'l Trade & Investment Policy	20	6%
Latin Amer. & Hem. Studies	8	2%
Int'l Sci & Tech Policy	9	3%
Security Policy Studies	84	23%
International Studies	2	1%
Middle East Studies	11	3%
Program Employment Data		- / -
International Affairs	130	l'oroontago
Non-Profit	37	28%
Private	39	30%
Public	39	30%
Other	2	2%
Further Education	3	2%
Currently Looking	8	6%
Not Currently Looking	2	2%
Int'l Trade & Investment	20	
Non-Profit	2	10%
Private	7	35%
Public	7	35%
Further Education	0	0%
Currently Looking	4	20%
Int'l Policy & Practice (MIPP)	20	Percentage
Non-Profit	3	15%
Private	4	15%
Public	11	55%
Further Education	1	5%
Currently Looking	1	5%
International Studies	2	Percentage
Non-Profit	0	0%
Private	1	50%
Public	1	50%
Further Education	0	0%
Middle East Studies	11	Percentage
Non-Profit	4	36%
Private	3	27%
Public	3	27%
Currently Looking	1	9%
Global Communication	18	Percentage
	~	44%
Non-Profit	8	
Non-Profit Private	8 7	39%
Non-Profit	-	

Aggregate Employment Charts

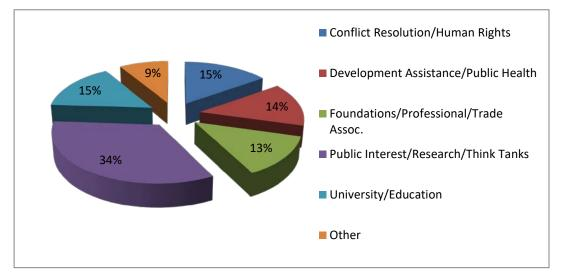
Employment Status



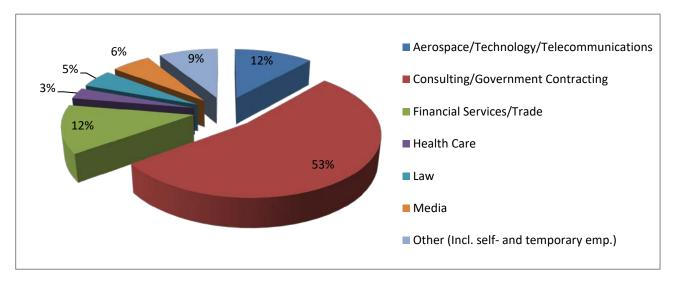
Employment by Sector

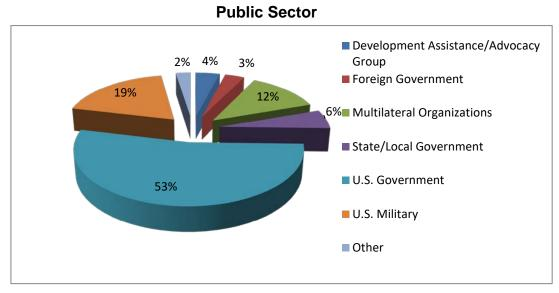


Non-Profit Sector

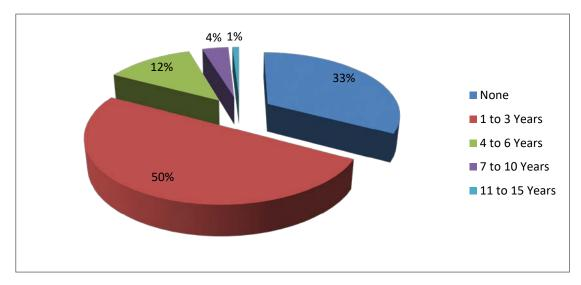


Private Sector

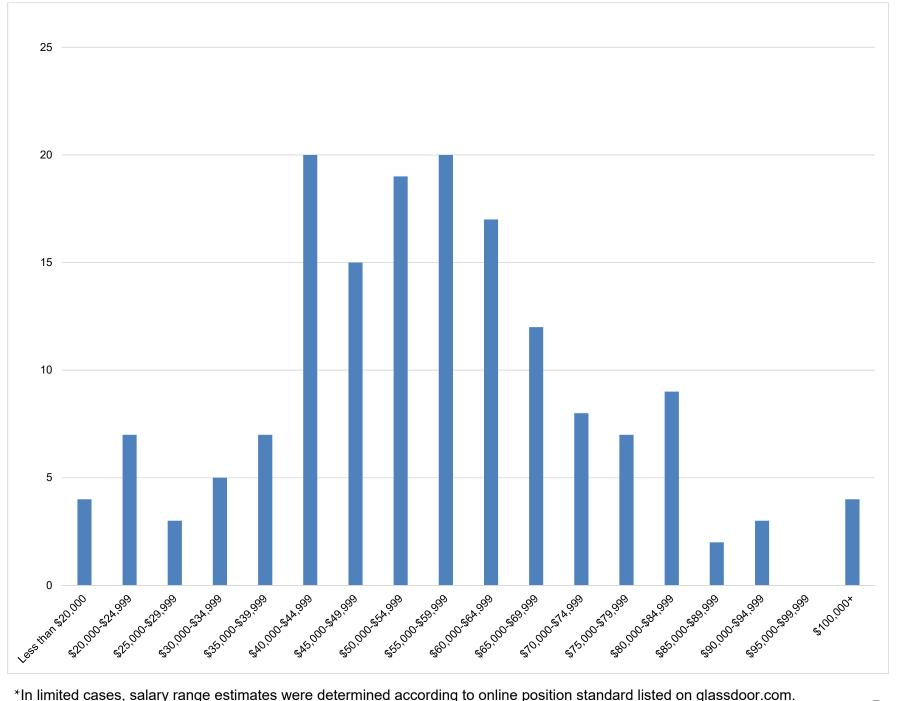




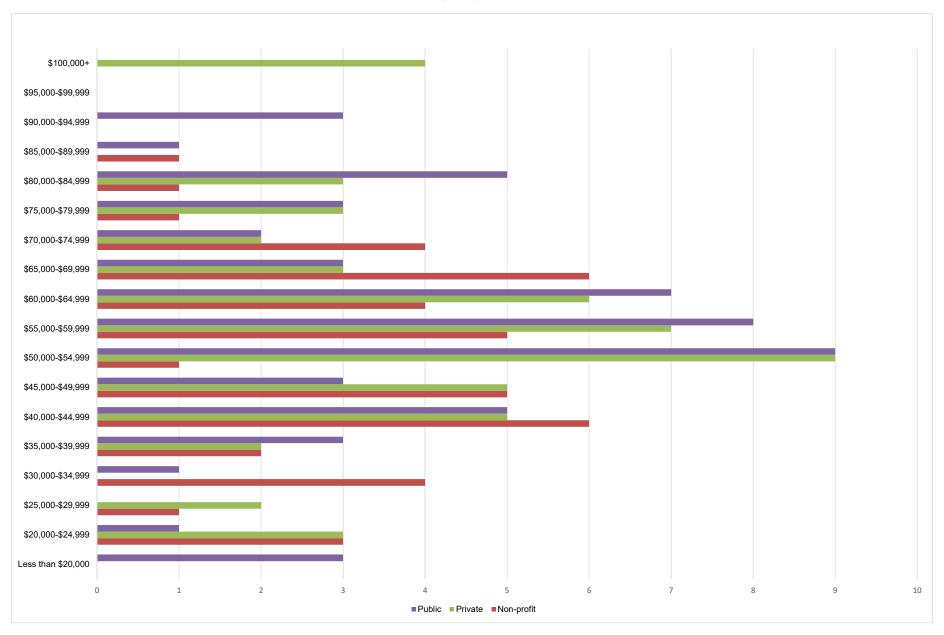
Work Experience Prior to Elliott School



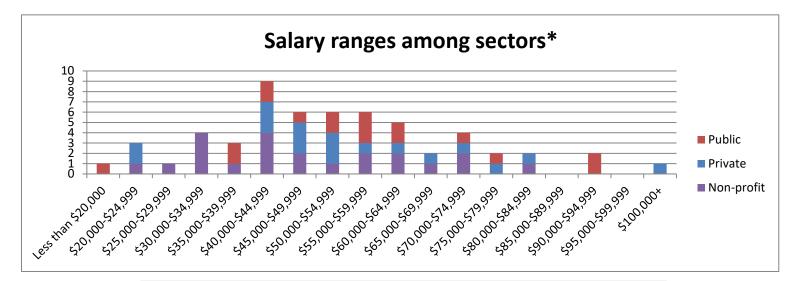
Aggregate Salary Chart*

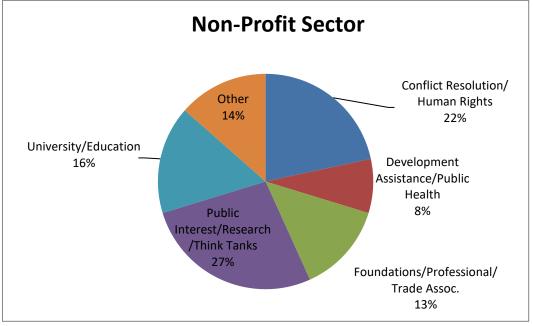


Salary By Sector*

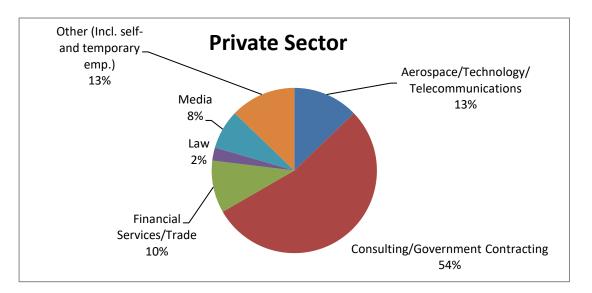


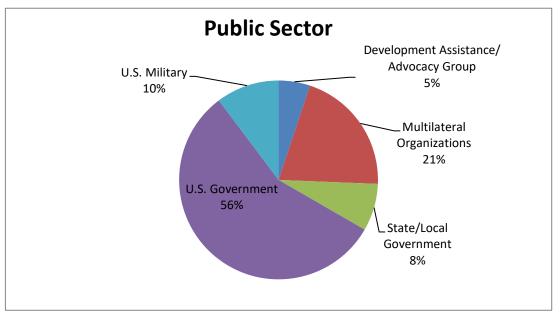
International Affairs





International Affairs





Positions and Employers of International Affairs Graduates By Concentration

<u>Asia</u>

Associate Editor, The American Chamber of Commerce in Shanghai Contract Researcher, Washington CORE

Conflict & Conflict Resolution

Advocate, Polaris Africa Analyst, Navanti Group Assistant to the U.S. Executive Director, Inter-American Development Bank Program Associate, International Republican Institute Research Intern, Search for Common Ground Student Fellow, Center for a Secure Free Society

Europe & Eurasia (Including Russia)

Administrative Assistant, Signal Group LLC Army Officer, U.S. Department of Defense

Global Energy & Environmental Policy

Consultant, Energy and Extractives Strategy and Operations; The World Bank Group Green Finance Intern, The Paulson Institute Program Assistant, Foreign Service Institute

Global Gender Policy

Policy & Resource Mobilization Analyst, United Nations Womer
Program Associate for Advocacy and Communications, Women's Learning Partnership
Program Associate, Development Innovations Group
Program Coordinator, Banyan Global
Program Coordinator, Institute of International Education
Senior Program Associate, Results for Development Institute

International Affairs & Development

Analyst, TD International Communication Assistant, International Monetary Fund Development Division Intern, Allegheny County Economic Development Development Policy Officer, Millennium Challenge Corporation Executive Assistant, Millennium Challenge Corporation Executive Assistant, The George Washington University Executive Assistant, U.S. Agency for International Developmen Intern, National LGBT Chamber of Commerce International Projects Coordinator, Education Development Center Legislative Correspondant, U.S. House of Representatives Monitoring & Evaluation Officer, International Foundation for Electoral Systems Program Assistant, Africa - Counterpart International

Program Coordinator, International Republican Institute

Positions and Employers of International Affairs Graduates, cont'd

International Economic Affairs

Data Analysis and Research Intern, Freedom House Intern, Kroll Associates LNG Research Analyst, IHS Markit Senior Analyst, Visa Inc.

International Security Studies

Assistant Program Coordinator, Muslim Community Center Associate, Africa Practice; McLarty Associates Associate, Norwegian-American Defense Industry Council ASTRO Intern, Oak Ridge National Laboratory Chairman, Burundis First Consultant, Deloitte Foreign Affairs Officer, U.S. Department of State Lead Analyst, ManTech International Corporation Legislative Assistant, The Committee on Homeland Security Manager, Chemonics International Policy Analyst; Systems Planning and Analysis, Inc. Program Analyst, U.S. Department of Justice Program Analyst, U.S. Department of State Psychological Operations Team Leader, U.S. Army Reserve Research Analyst, Navigant Research Assistant, Partnership for Global Security Research Associate. Stimson Center Research Associate, The Institute for Defense Analyses Research Intern, Humanitarian Agenda; Center for Strategic and International Studies

International Security Studies, cont'd

Scenario Developer, Whitespace Solutions Senior Consultant/Farsi Linguist, Booz Allen Hamilton Strategy and Development Analyst, The Rehancement Group Vice President, Mitsubishi UFJ Financial Group, Inc.

International Law & Organizations

Communications and Outreach Specialist, U.S. Agency for International Development Compliance Support, U.S. Department of Treasury Law Clerk, Vermont Superior Court Operations Manager, Government Relations; Dell Inc. Partnership Analyst, United Nations Office for Project Services Program Assistant, The World Bank Group Research Intern, United Nations Development Programme Senior Associate, CLS Strategies

Middle East

Analyst, U.S. Government Accountability Office Research Associate,

The Arab Gulf States Institute in Washington Second Lieutenant, Civil Air Patrol; U.S. Air Force

Positions and Employers of International Affairs Graduates, cont'd

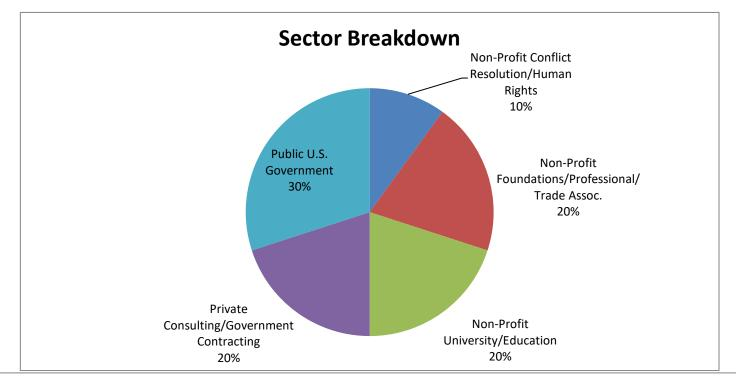
Technology & International Affairs

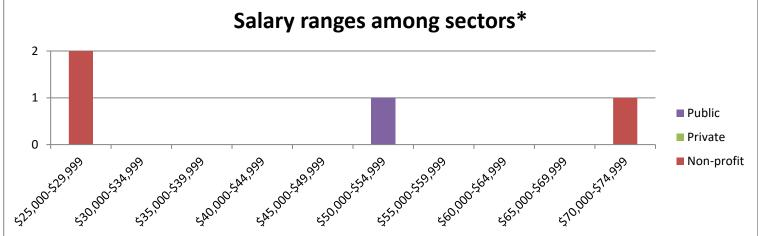
Regulatory Governance Project Intern, The World Bank Group Writer-Editor, OBXTek, Inc.

U.S. Foreign Policy

Assistant Client Relations Officer, Cultural Vistas Assistant to Executive Director, National Black Administrators Association Asylum Officer, U.S. Citizenship and Immigration Services Country Officer, U.S. Department of State Entrepreneur, The San Francisco History Ride Foreign Service Officer, U.S. Department of State Government Information Specialist, U.S. Department of Justice Manager, Communications and Publications; U.S.-China Business Council Office Management Specialist, U.S. Department of State Program Coordinator, Center for Strategic and International Studies Protocol Officer, U.S. Department of State Research Associate, Exiger Diligence Social Studies and Spanish Teacher, Washington School for Girls

Asian Studies

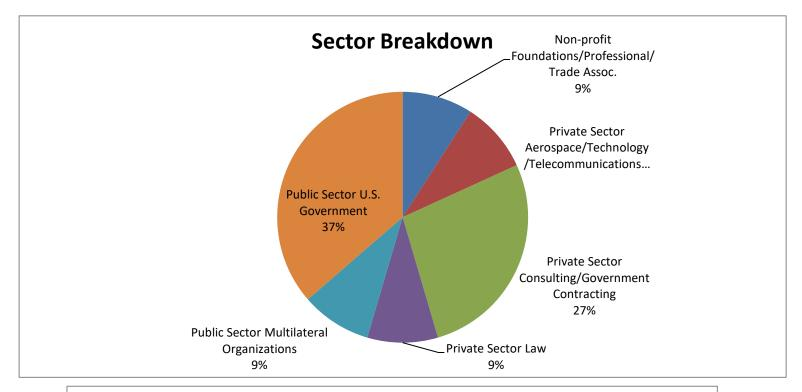


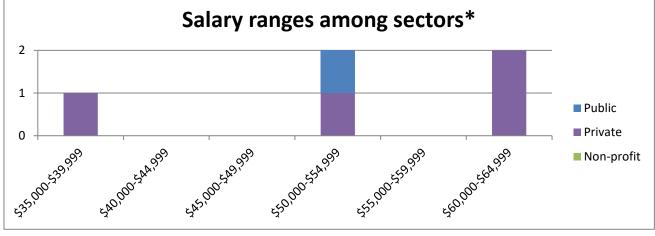


Positions and Employers of Asian Studies Graduates

Analyst, U.S. Government Accountability Office
Executive Assistant to the CEO, Tsymmetry
International Environmental Program Specialist,
U.S. Environmental Protection Agency
Junior Associate, The Asia Foundation
Program Assistant, The National Science Foundation
Research Intern, U.S.-China Business Council
Research Manager, China Africa Research Initiative;
Johns Hopkins University
Strategist, Public Affairs; Edelman

European & Eurasian Studies

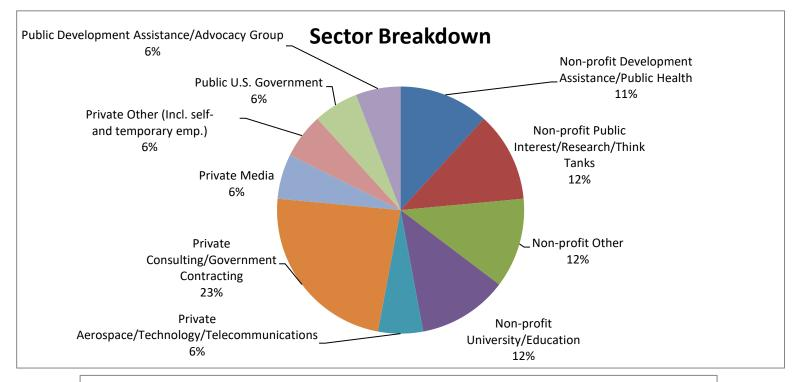


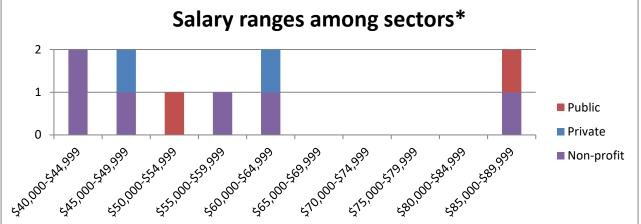


Positions and Employers of European & Eurasian Studies Graduates

Analyst, Mission Essential Consultant, The World Bank Group Country Officer, U.S. Department of State Foreign Military Sales Analyst; Credence Management Solutions, LLC Illicit Trade Analyst, Thermopylae Sciences + Technology Marketing and Business Development Coordinator; Finnegan, Henderson, Farabow, Garrett & Dunner, LLP Project Associate, McKinley Advisors

Global Communication

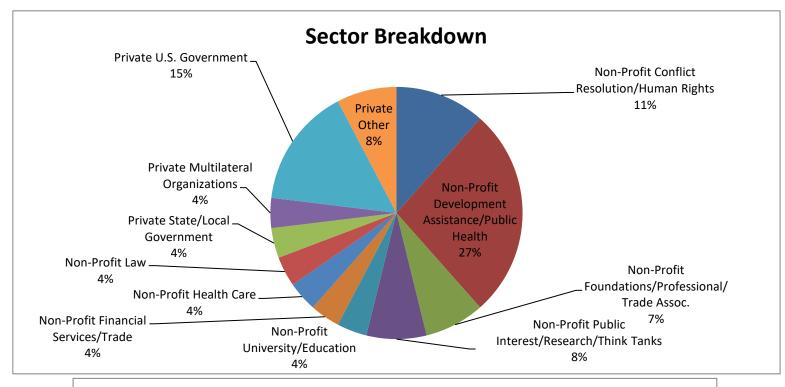


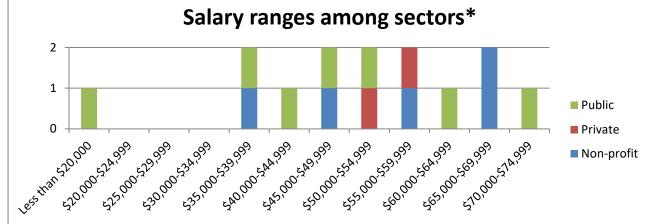


Positions and Employers of Global Communication Graduates

Academic Program Specialist; The University of Maryland, **College Park** Ad Operations Analyst, Targeted Victory Communication and Outreach Manager, New America Communications Coordinator II, Louis Berger Communications Coordinator, External Relations, The George Washington University External Relations Manager, C5 Accelerate Immigration Specialist, National Institutes of Health Intern - International Issues, Edelman Manager, Public Affairs and Crisis; Burson-Marsteller Marketing and Communications Specialist, World Resources Institute Marketing Coordinator, Biotechnology Innovation Organization Program Assistant, Project Design; **USAID-Food for Peace** Program Manager, International AntiCounterfeiting Coalition Program Officer, National Democratic Institute Research Associate, The Cohen Group

International Development Studies

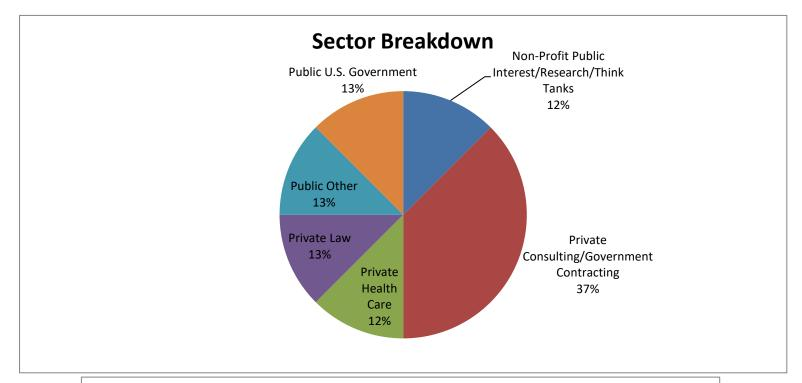


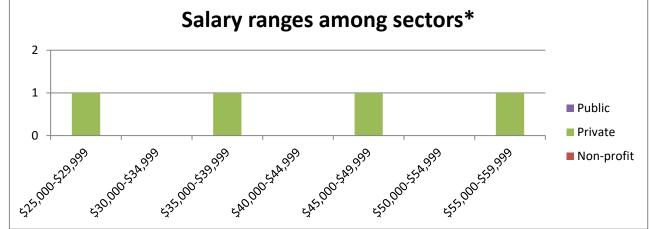


Positions and Employers of International Development Studies Graduates

Advocacy and Communications Associate, Together for Girls Business Development Assistant; Blumont, Inc. Communications Specialist, U.S. General Services Administration Community Outreach Specialist, Mayor's Office on Asian and Pacific Islanders Affairs (MOAPIA) Content Writer-Editor, Center for Neighborhood Technology Grant Writer, The Canavan Research Foundation Intern, FHI 360 International Affairs Specialist, U.S. Department of Justice Legal Administrative Assistant; Wilkes Artis, Chartered Program Associate; Blumont, Inc. Program Coordinator, IREX Program Manager, International Republican Institute Program Manager, Shyam Chi Aai Foundation Program Officer, International Foundation for Electoral Systems Program Officer; John Snow, Inc. Research Assistant, Middle East Institute Research Officer, International Foundation for Electoral Systems Research Associate, Center for Immigration Studies Summer Associate, Corporate Responsibility; JPMorgan Chase Water Sustainability Analyst, Federal Geographic Data Committee

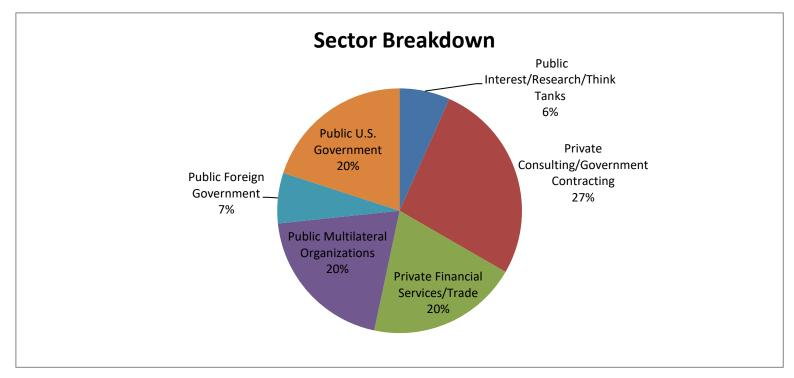
International Science & Technology Policy



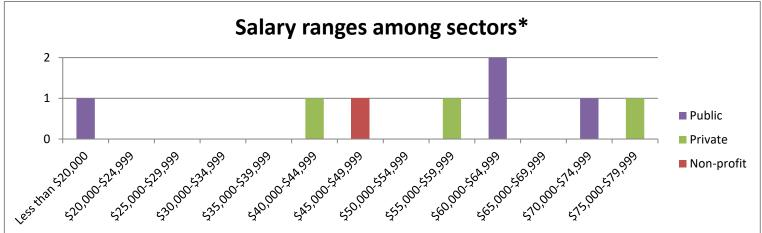


Positions and Employers of International Science & Technology Policy Graduates

Aerospace Analyst, Bryce Space and Technology Cyberlaw Podcast Intern, Steptoe & Johnson LLP Medical Scribe, Emergency Medical Associates Project Manager/Aerospace Engineer, NASA Goddard Space Flight Center Research Associate, IDA Science and Technology Policy Institute Scientific Visualization Specialist, NASA/USRA Senior Consultant, Deloitte Wholesale Power Analyst, ICF

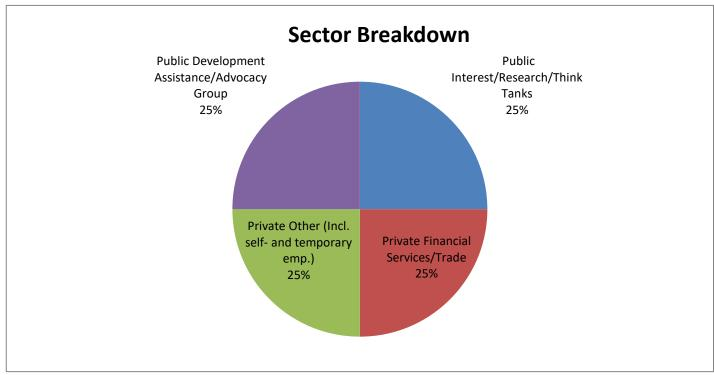


International Trade & Investment Policy

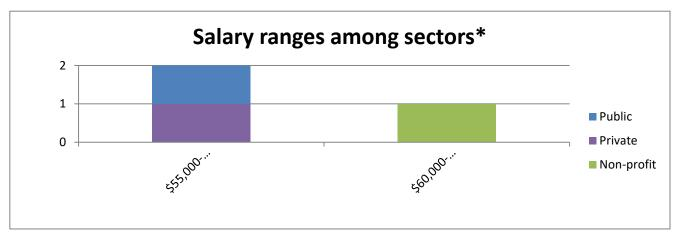


Positions and Employers of International Trade & Investment Policy Graduates

Analyst, U.S. Department of Defense Assistant to the CEO; American Chamber of Commerce in Egypt, Inc. Commercial Loan Operations Associate, Capital One Consultant, Efficio Consultant, The World Bank Group Contractor, Consulate General of the Republic of Korea Headquarter Management Trainee, Bank of China Intern, Brookings Institute International Trade Analyst, Trade Moves LLC International Trade Analyst, U.S. International Trade Commission Program Analyst, U.S. Bureau of Labor Statistics Research Analyst, International Monetary Fund Senior Consultant, Booz Allen Hamilton Senior Consultant, Ibm



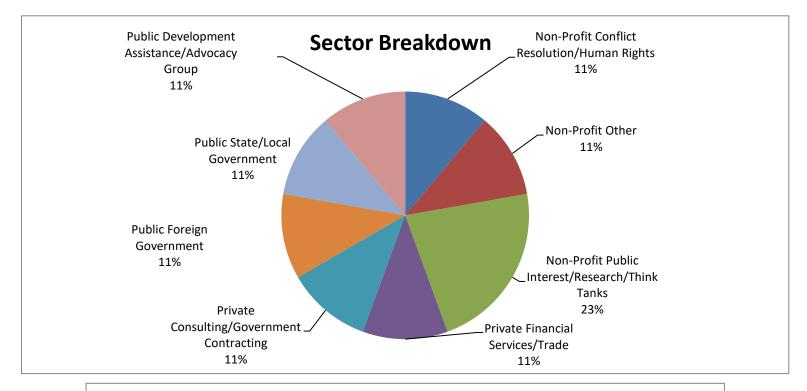
Latin America & Hemispheric Studies

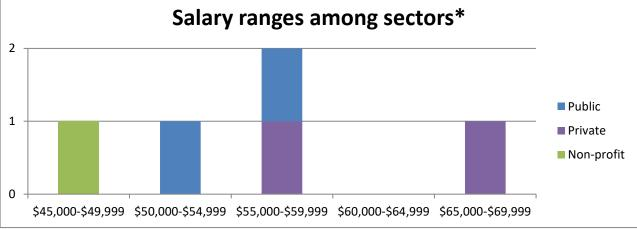


Positions and Employers of Latin America & Hemispheric Studies Graduates

Associate, Latin America; Rights and Resources Initiative
Founder and CEO, United Transborder Connections
Jr. Program Analyst, Latin American and Caribbean Bureau;
U.S. Agency for International Development
Program Associate, International Research & Exchanges Board (IREX)

Middle East Studies

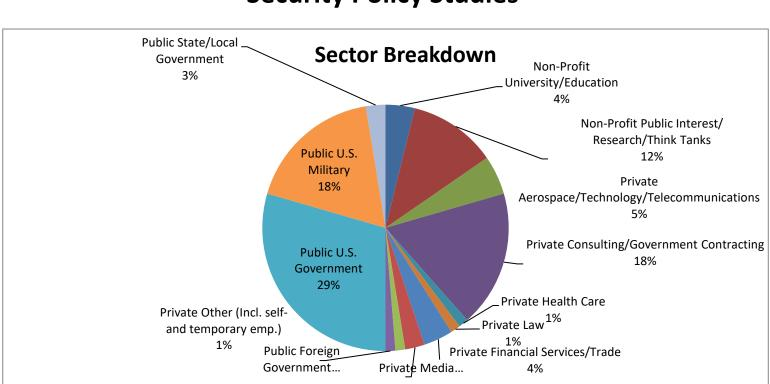


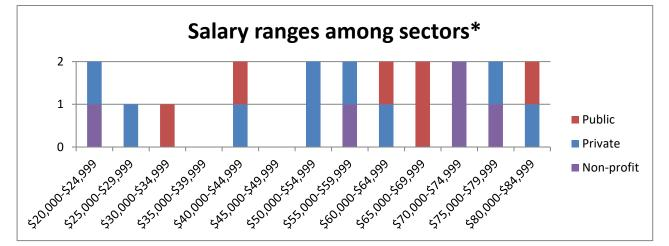


Positions and Employers of Middle East Studies Graduates

Associate Director, Individual Giving; Center for a New American Security (CNAS) Development Assistant, American Center for Oriental Research Middle East Program Officer,

Business Council for International Understanding Middle East Research Analyst, Navanti Group Program Assistant, Center for International Private Enterprise Program Assistant, U.S. Agency for International Development Program Coordinator, Armed Services Arts Partnership Research Analyst, The Stabilisation Network Research Assistant, Middle East; Council on Foreign Relations Special Assistant, Virginia Department of Education

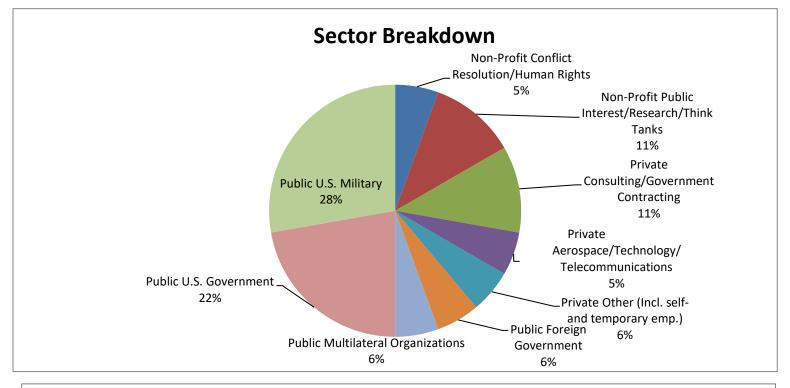




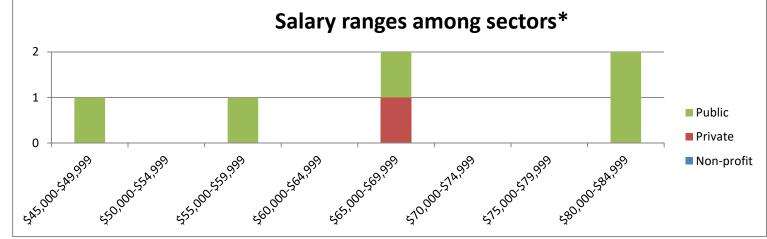
Positions and Employers of Security Policy Studies Graduates

Action Officer, U.S. Department of Defense Analyst, Critical Threats Project; American Enterprise Institute Analyst, Defense Intelligence Agency Analyst, International Technology and Trade Associates, Inc. Analyst, McColm & Company Analyst, U.S. Government Accountability Office Arabic Media Analyst, SOS International LLC. Associate Director, APCO Worldwide Associate, Diligence Associate, The Asia Group Chief of Staff, FQ Enterprises Civil Affairs Officer, U.S. Army Compliance Analyst, Wilshire Associates Counterterror Analyst, Federal Bureau of Investigation Cyber Vault Fellow, The National Security Archive Defense Analyst, Aviation Week Network Defense Budget Analyst Intern, Center for Strategic and International Studies Diversity and Inclusion Fellow, Association of Professional Schools of International Affairs Events Coordinator, Center for European Policy Analysis Facility Security Officer, KPMG Foreign Service Office, U.S. Department of State Foreign Service Officer, U.S. Department of State Intelligence Analyst, Federal Bureau of Investigations Intern, Center for Applied Strategic Learning, National Defense University Intern, Center on Sanctions and Illicit Finance; Foundation For Defense of Democracies Investment Adviser Representative, Merrill Lynch IT Security Consultant, Coalfire Systems

Jr. Analyst, The Buffalo Group Legislative Assistant, U.S. House of Representatives Military Aircraft Program Analyst, Aviation Week Network Office Administrator, the Chertoff Group Open Source Intelligence Analyst, Predata **ORISE Fellow**, U.S. Department of Energy Paralegal, Mayer Brown LLP Policy Fellow, National Governors Association Policy Intern, Office of the Secretary of Defense for Policy Program Assistant, Center for the National Interest Records Specialist, QualX Corporation Recruitment and Development Analyst, The Rehancement Group, Inc. Research Assistant, Center for Strategic and International Studies Research Assistant, German Marshall Fund Research Assistant, National Consortium for the Study of Terrorism and Responses to Terrorism Research Intern, Futurology Research; The Millenium Project Research, U.S. Navy Researcher, TDI Compliance Senior Consultant, Deloitte Special Advisor, Office of the Secretary and Deputy Secretary; U.S. Department of Energy Special Agent, Federal Bureau of Investigation Special Agent, Naval Criminal Investigative Service Staff Assistant, U.S. Department of State Staff Reporter - Defense, Asahi Shimbun Subject Matter Expert, MASY Group Team Leader. McManis & Monsalve Technical Writer, Giesecke+Devrient Currency Technology



Master's in International Policy & Practice

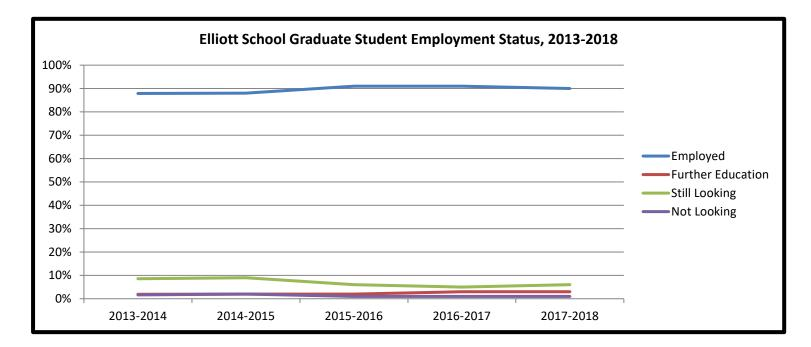


Positions and Employers of International Policy & Practice Graduates

Foreign Area Officer, U.S. Army
Leadership Programs Coordinator, Congressional Hispanic Caucus Institute
Logistics Analyst, U.S. Navy
Operations Officer, U.S. Embassy Argentina
Policy Analyst, Office of the Provost Marshal General
President/Director of Counter Terrorism, Rise to Peace
Program Analyst, Brazilian Cooperation Agency
Research Analyst, CNA Corporation
Research Assistant, Macro, Trade and Investment Department; The World Bank Group
Senior Writer, United States Postal Service
Systems Analyst, RadiantBlue Technologies
Transatlantic Security Analyst, Dynia Ltd.

Graduate Employment Survey Report

	2013-	2014	2014-	2015	2015-	2016
Employment Totals	# of Responses	Percentage	# of Responses	Percentage	# of Responses	Percentage
Employed	272	91%	370	88%	294	91%
Further Education	5	2%	8	2%	8	2%
Still Looking	17	6%	36	9%	18	6%
Not Looking	1	<1%	7	2%	4	1%
	2016-	2017	2017-	2018		
Employment Totals	# of Responses	Percentage	# of Responses	Percentage		
Employed	319	91%	321	90%		
Further Education	9	3%	12	3%		
o	19	5%	22	6%		
Still Looking	19	370	22	070		



Select Employment Data, 2013-2018

	Employed	Further Education	Still Looking	Not Looking
2013-2014	272	5	17	1
2014-2015	370	8	36	7
2015-2016	294	8	18	4
2016-2017	321	9	19	4
2017-2018	321	12	22	3

	Employed	Further Education	Still Looking	Not Looking
2013-2014	88%	2%	9%	2%
2014-2015	88%	2%	9%	2%
2015-2016	91%	2%	6%	1%
2016-2017	91%	3%	5%	1%
2017-2018	90%	3%	6%	1%

			Select I	Employment	Data, 2013-2	2018			
		2013-2014			2014-2015			2015-2016	
Graduation Totals	# of Grads	Percentage		# of Grads	Percentage		# of Grads	Percentage	
Total # of Graduates	320	100%		444	100%		338	100%	
Non-Responses	25	8%		23	5%		14	4%	
Responses	295	92%		421	95%		324	96%	
Employment Totals	# of Responses	Percentage		# of Responses	Percentage		# of Responses	Percentage	
Employed	272	92%		370	83%		294	91%	
Further Education	5	2%		8	2%		8	2%	
Still Looking	17	6%		37	8%		18	6%	
Not Looking	1	0%		6	1%		4	1%	
Employment Sector	# of Grads	Percentage	Avg. Salary	# of Grads	Percentage	Avg. Salary	# of Grads	Percentage	Avg. Salary
Non-Profit	81	30%	\$38,000-\$48,000	127	34%	\$36,000-\$46,000	81	28%	\$43,000-\$53,000
Private	91	33%	\$55,000-\$65,000	122	33%	\$54,000-\$64,000	80	27%	\$54,000-\$64,000
Public	100	37%	\$56,000-\$66,000	119	32%	\$56,000-\$66,000	116	39%	\$58,000-\$68,000
Unspecified				2	1%	N/A	17	6%	N/A
Years of Experience	# of Grads	Percentage		# of Grads	Percentage*		# of Grads	Percentage	
None	49	17%		131	30%		67	26%	
1 to 3 Years	142	48%		160	36%		126	49%	
4 to 6 Years	64	22%		46	10%		48	19%	
7 to 10 Years	26	9%		19	4%		9	3%	
11 to 15 Years	10	3%		3	1%		7	3%	
More than 16 years	4	1%		4	1%		2	1%	
				*Bas	ed on 363 respon	dents			
		2016-2017			2017-2018				
Graduation Totals	# of Grads	Percentage		# of Grads	Percentage				
Total # of Graduates	360	100%		364	100%				
Non-Responses	7	2%		6	2%				
Responses	351	98%		358	98%				
Employment Totals	# of Responses	Percentage		# of Responses	Percentage				
Employed	319	91%		321	90%				
Further Education	9	3%		12	3%				
Still Looking	19	5%		22	6%				
Not Looking	4	1%		3	1%				
0	4 # of Grads	1% Percentage	Avg. Salary	3 # of Grads	1% Percentage	Avg. Salary			
Not Looking	-		Avg. Salary	-		Avg. Salary			
Not Looking Employment Sector	# of Grads	Percentage	Avg. Salary	# of Grads	Percentage	Avg. Salary			
Not Looking Employment Sector Non-Profit	# of Grads 99	Percentage 31%	Avg. Salary	# of Grads 92	Percentage 29%	Avg. Salary			
Not Looking Employment Sector Non-Profit Private	# of Grads 99 90	Percentage 31% 28%	Avg. Salary	# of Grads 92 103	Percentage 29% 32%	Avg. Salary			
Not Looking Employment Sector Non-Profit Private Public	# of Grads 99 90 124	Percentage 31% 28% 39%	Avg. Salary	# of Grads 92 103 122	Percentage 29% 32% 38%	Avg. Salary			
Not Looking Employment Sector Non-Profit Private Public Unspecified Years of Experience	# of Grads 99 90 124 5	Percentage 31% 28% 39% 2%	Avg. Salary	# of Grads 92 103 122 4	Percentage 29% 32% 38% 1%	Avg. Salary			
Not Looking Employment Sector Non-Profit Private Public Unspecified Years of Experience	# of Grads 99 90 124 5 # of Grads	Percentage 31% 28% 39% 2% Percentage	Avg. Salary	# of Grads 92 103 122 4 # of Grads	Percentage 29% 32% 38% 1% Percentage	Avg. Salary			
Not Looking Employment Sector Non-Profit Private Public Unspecified Years of Experience None 1 to 3 Years	# of Grads 99 90 124 5 # of Grads 74	Percentage 31% 28% 39% 2% Percentage 23%	Avg. Salary	# of Grads 92 103 122 4 # of Grads 70	Percentage 29% 32% 38% 1% Percentage 33%	Avg. Salary			
Not Looking Employment Sector Non-Profit Private Public Unspecified Years of Experience None	# of Grads 99 90 124 5 # of Grads 74 167	Percentage 31% 28% 39% 2% Percentage 23% 53%	Avg. Salary	# of Grads 92 103 122 4 # of Grads 70 107	Percentage 29% 32% 38% 1% Percentage 33% 50%	Avg. Salary			
Not Looking Employment Sector Non-Profit Private Public Unspecified Years of Experience None 1 to 3 Years 4 to 6 Years	# of Grads 99 90 124 5 # of Grads 74 167 49	Percentage 31% 28% 39% 2% Percentage 23% 53% 15%	Avg. Salary	# of Grads 92 103 122 4 # of Grads 70 107 27	Percentage 29% 32% 38% 1% Percentage 33% 50% 13%	Avg. Salary			

Appendix A

International Affairs Graduate Student Employment by Concentration

Program (n=130)	Total	Percentage
Asia	4	3.1%
Conflict & Conflict Resolution	11	8.5%
Europe and Eurasia (including Russia)	2	1.5%
Global Energy & Environmental Policy	8	6.2%
Global Gender Policy	6	4.6%
Global Health	1	0.0%
International Security Studies	38	29.2%

Program Employment Data	Total	Percentage
Asia	4	
Non-Profit	1	25.0%
Private	2	50.0%
Public	0	0.0%
Further Education	1	25.0%
Currently Looking	0	0.0%
Not Currently Looking	0	0.0%
Conflict & Conflict Resolution	11	Percentage
Non-Profit	4	36.4%
Private	1	9.1%
Public	3	27.3%
Currently Looking	3	27.3%
Not Currently Looking	0	0.0%
Europe and Eurasia (including Russia)	2	Percentage
Non-Profit	0	0.0%
Private	1	50.0%
Public	1	50.0%
Currently Looking	0	0.0%

Program	Total	Percentage
International Affairs & Development	23	17.7%
International Economic Affairs	5	3.8%
International Law & Organizations	14	10.8%
Middle East	4	3.1%
Nuclear Policy	1	0.8%
Technology & International Affairs	2	1.5%
U.S. Foreign Policy	15	11.5%

Program Employment Data	Total	Percentage
Global Energy & Environmental Policy	8	Percentage
Non-Profit	2	25.0%
Private	2	25.0%
Public	2	25.0%
Further Education	1	12.5%
Unknown	1	12.5%
Currently Looking	0	0.0%
Global Gender Policy	6	Percentage
Non-Profit	3	50.0%
Private	2	33.3%
Public	1	16.7%
Currently Looking	0	0.0%
Global Health	1	Percentage
Non-Profit	0	0.0%
Private	1	100.0%
Public	0	0.0%
Currently Looking	0	0.0%

Appendix A

International Affairs & Development	23	Percentage
Non-Profit	10	43.5%
Private	3	13.0%
Public	5	21.7%
Further Education	1	4.3%
Currently Looking	1	4.3%
Not Currently Looking	1	4.3%
Unknown	1	4.3%
International Economic Affairs	5	Percentage
Non-Profit	1	20.0%
Private	4	80.0%
Public	0	0.0%
Further Education	0	0.0%
Currently Looking	0	0.0%
International Law & Organizations	14	Percentage
Non-Profit	1	7.1%
Private	4	28.6%
Public	7	50.0%
Currently Looking	1	7.1%
Unknown	1	7.1%
International Security Studies	38	Percentage
Non-Profit	9	23.7%
Private	13	34.2%
Public	12	31.6%
Other	1	2.6%
Currently Looking	2	5.3%
Unknown	1	2.6%

Middle East	4	Percentage
Non-Profit	1	25.0%
Private	0	0.0%
Public	2	50.0%
Currently Looking	1	25.0%
Nuclear Policy	1	Percentage
Non-Profit	0	0.0%
Private	1	100.0%
Public	0	0.0%
Currently Looking	0	0.0%
Technology & International Affairs	2	Percentage
Non-Profit	0	0.0%
Private	1	50.0%
Public	1	50.0%
Currently Looking	0	0.0%
U.S. Foreign Policy	15	Percentage
Non-Profit	5	33.3%
Private	3	20.0%
Public	6	40.0%
Currently Looking	1	6.7%
U.S. Foreign Policy Non-Profit Private Public	5 3 6	0.0% Percentage 33.3% 20.0% 40.0%

Appendix B International Student Employment Information

Total International Student Graduates	53	
Responses to Survey	53	100%
Employed	42	79%
Further Education/Research	4	8%
Currently Looking	6	11%
Not Currently Looking	1	2%

Sector Breakdown		
Non-Profit Sector	17	100%
Conflict Resolution/Human Rights	4	24%
Development Assistance/Public Health	0	0%
Foundations/Professional/Trade Assoc.	4	24%
Public Interest/Research/Think Tanks	7	41%
University/Education	0	0%
Other	2	12%

Private Sector	14	100%
Aerospace/Technology/Telecommunications	2	12%
Consulting/Government Contracting	7	53%
Financial Services/Trade	1	12%
Health Care	0	3%
Law	0	5%
Media	2	6%
Other (Incl. self- and temporary emp.)	2	9%

Public Sector	10	100%
Development Assistance/Advocacy Group	0	0%
Foreign Government	3	30%
Multilateral Organizations	6	60%
State/Local Government	1	10%
U.S. Government	0	0%
U.S. Military	0	0%
Other	0	0%

Employment by Se		
Sector	#	% of
		Employed
		(n=42)
Non-Profit	17	40%
Private	14	33%
Public	10	24%
Unspecified	1	2%

New or Previous Job		
Respondents	42	100%
New Job Since Graduation	40	95%
Returning to Previous Employer	2	5%

Source of New Job Since Graduation		
Respondents	7	100%
Internship/Co-op/Volunteer	0	0%
GSCD/GSS Program	3	43%
Networking/Referral	2	29%
Foreign Service Officer	0	0%
USAjobs.gov	0	0%
Social Media	0	0%
General Job/Corp Site	2	29%
PMF	0	0%
Other	0	0%

Years of Work Experience Prior to Elliott School		
Respondents	43	100%
None	15	35%
1 to 3 Years	21	49%
4 to 6 Years	4	9%
7 to 10 Years	3	7%
11 to 15 Years	0	0%